ANNUAL OPERATING BUDGET 2020-2021



ADOPTED



ADOPTED ANNUAL OPERATING BUDGET 2020-2021 Table of Contents

City Manager's Message	CM 1
Budget Highlights	ТВС
2019-20 Council Work Plan	WP 1
General Fund Budget Summary	GF 1
General Government	GF 2
Police Department	GF 3
North County Fire Authority	GF 4
Planning Department	GF 5
Public Works Department	GF 6
Parks, Beaches, and Recreation	GF 7
All Funds Budget Summary	AF 1
Pension Obligation Bonds Loan/Repayment Plan	POB 1
Master Fee Schedule FY 2020-21	MFS 1
Capital Budget FY 2020-21	CB 1



CITY OF PACIFICA

170 Santa Maria Avenue • Pacifica, California 94044-2506 www.cityofpacifica.org MAYOR Deirdre Martin

MAYOR PRO TEM Sue Beckmeyer

> COUNCIL Sue Vaterlaus Mike O'Neill Mary Bier

Scenic Pacifica Incorporated Nov. 22, 1957

June 22, 2020

Honorable City Council City of Pacifica

Subject: Fiscal Year 2020-21 Adopted Budget

Honorable Mayor, Mayor Pro Tem, and Members of the City Council,

On behalf of City staff, I am pleased to present for your consideration the Adopted Budget for Fiscal Year 2020-21. Based on City Council's input from the Narrative Budget Study Session on April 27, 2020, and subsequent budget presentations and discussion on May 11, May 26, and June 8, this Adopted Budget is balanced and is being presented for the Council's consideration of formal adoption at the City Council meeting of June 22, 2020. This transmittal memo provides a summary of the Adopted Budget.

INTRODUCTION

This Adopted Budget continues the City's tradition from recent years of *financial transparency*, pursuing *cost recovery*, and budgeting *prudence*. This Adopted Budget continues to provide excellent, although constrained, services to the community and also provides greater clarity and understanding of the City's financial status in an easy-to-read format. Preparation of this budget comes at a challenging time in our country and the world, as the Coronavirus pandemic and resultant economic shutdown of society roared to the forefront in March. Much of society is still interrupted by COVID-19, only beginning to gradually re-open, and a significant recession is unfolding, the length and depth of which remains uncertain. Therefore, this budget contains staff's best estimates at this time about anticipated revenues for the upcoming year, and a clear acknowledgment about the need to track revenue trends closely and revisit estimates in January 2021.

Preparation of this budget began with the Council's consideration of the Narrative Budget Report on April 27, 2020. On that date, the Council received a presentation about Pacifica's fiscal status, including revenue and expenditure history, as well as a reminder about the ten year financial forecast which shows increasing structural budget balancing challenges upcoming in future years (presented to the Council on February 24, 2020). On April 27th, the Council also discussed and provided direction to the City Manager regarding nine budget strategies to guide the development of the FY2020-21 budget. These strategies are summarized again in this transmittal memo.

Also on April 27th, the Council adopted City Council Goals and Priorities for FY2020-21. Goals adoption is a critical step in the budget development process, as it helps align the City's financial resources with the projects and initiatives that will make up the workplan for the next fiscal year. Although the Council's annual goal-setting session was cancelled this year due to the Shelter-in-Place and physical distancing health orders, the Council was able to consider and adopt essentially a roll-over of last year's goals and priority projects into FY 2020-21 (many projects had been delayed/interrupted by the pandemic). This transmittal memo also summarizes the FY2020-21 City Council Goals and Priorities.

The budget development process continued throughout May and June with the following additional City Council meetings:

- May 11: General Fund draft budget and fee schedule presentation
- May 26: Capital Improvement Project and Other Funds presentations
- June 8: CIP and Fee Schedule public hearings and adoption, Approval of 2020-21 Sewer Rates, Final presentation of 2020-21 budget

Additionally, on May 4, 2020 the Planning Commission adopted a Resolution finding that the 2020-2025 Capital Improvement Program is Consistent with the General Plan and Local Coastal Land Use Plan.

This budget transmittal memo is organized as follows:

- I. FY2020-21 City Council Goals and Priority Projects
- II. Budget Development Strategies
- III. Budget Overview
 - a. General Fund Revenues
 - b. General Fund Expenditures
 - c. Key Changes
 - d. Major Fund and All Funds Summaries
- IV. Fee Schedule Overview
- V. Conclusion & Longer Term Challenges
- VI. Acknowledgments

I. GOALS

This year's City Council annual goal-setting session was scheduled for March 21, but had to be cancelled due to Coronavirus health concerns and County Health Officer orders related to shelter-in-place and physical distancing requirements. Since the annual goal-setting session is intended to identify Council priorities in advance of developing the annual budget in order to align the City's financial resources with the projects and initiatives that will make up the workplan for the fiscal year, and budget development needed to proceed pandemic or not, the City Council adopted a roll-over of last year's goals and priority projects into FY 2020-21 (many projects had been delayed/interrupted by the pandemic). The exceptions to the adopted roll-over list included priority projects that have been completed this year and the addition of two high-priority projects that have arisen mid-year this year – evaluation of the City's tree program and addressing the Civic Center facilities health and safety issues.

In summary, the seven Goals from last year were adopted as follows: *Fiscal Sustainability, An Engaged Community, Stewardship of City Infrastructure, A Healthy and Compassionate Community, Environmental Sustainability, A Strong City Workforce Infrastructure, and Maintaining a Safe Community.* In addition, 19 priorities were adopted, relating to a wide variety of topics. The final City Council Goals and Priorities for FY2019-20 are provided on Pages WP1– WP2 of the Adopted Budget.

II. BUDGET DEVELOPMENT STRATEGIES

During the April 27, 2019, Narrative Budget Study Session, the City Council discussed and provided direction regarding nine budget strategies recommended by the City Manager to guide the development of the budget. These strategies are listed below. A summary of how each strategy is implemented in the Adopted Budget is provided in the *Key Changes* section of this transmittal:

- I. Utilization of General Fund Committed or Undesignated Reserves Given the current level of Fund Balance Commitment, Fund Balance Undesignated, and Designated for Childcare reserves, utilize these reserves as part of an overall strategy to balance a portion of the current year General Fund budget, and a portion of the General Fund budget for FY 2020-21, while replenishing the Compensated Absences Reserve (required balance of \$200,000) and the Legal reserve (required balance \$100,000), and maintaining a prudent amount of reserve balances for future years' economic uncertainty..
- **II. Annual Excess ERAF Allocation** Utilize a portion of the FY2020-21 ERAF supplemental payments as part of the overall strategy to balance the General Fund FY 2020-21 budget.
- **III.** Anticipate a Comprehensive Mid-year Budget Assessment Plan for a significant financial reassessment mid-year during FY 2020-21.
- IV. Modification Regarding Status of Cannabis Revenues Increase cannabis program revenues budgeted for FY2020-21 to \$500,000.
- V. Economic Stimulus for Pacifica Businesses Allocate a one-time donation of \$50,000 to SMCStrong for Pacifica business assistance.
- VI. Defer Vehicle Replacement Funding Suspend the General Fund contribution for the 2020-21 budget and utilize the savings of \$237,000 as part of the overall strategy to balance the General Fund FY 2020-21 budget.
- VII. Hiring Freeze & Reclassifications Initiate a hiring freeze for General Fund funded positions that could result in temporary financial savings, and evaluate staffing mechanisms that could result in temporary financial savings, and improve employee retention and succession planning efforts, while continuing to deliver the services provided by those positions.
- VIII. Reductions in operational budgets Implement a 1% reduction in expenditures as part of an overall strategy to balance the General Fund FY 2020-21 budget.
- IX. Pursue Federal and State Relief from Coronavirus Impacts No assumptions will be made regarding the receipt of Federal or State funding as part of the overall strategy to balance the General Fund FY 2020-21 budget. However, should funding be received, such funding would be used to fund vacant positions, capital projects, and vehicle replacements.

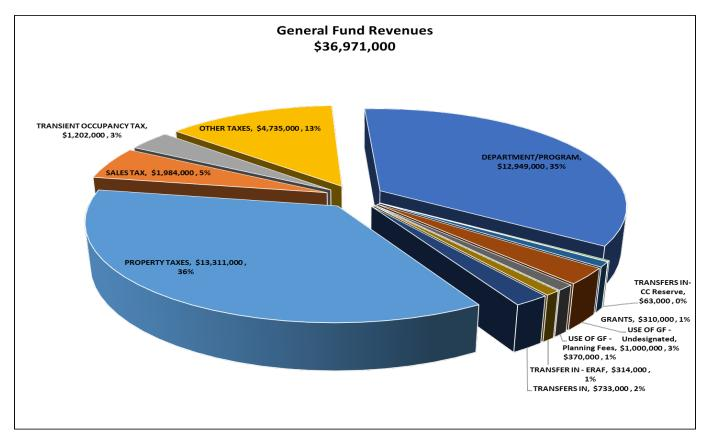
III. BUDGET OVERVIEW

General Fund Revenues

Revenue comparisons for FY2020-21 over FY2019-20 must include acknowledgment of the vast difference in mid-year FY2019-20 amounts and COVID-19 impacted FY2019-20 year end amounts, a decrease of 3.6% in a four-month period. Tax revenues for FY2020-21 are projected to *decrease* by 3.1% over last year's mid-year adjusted tax revenue amount. This translates to a nominal 0.6% increase over COVID-19 impacted FY2019-20 year end amounts, due to continuing recessionary impacts on tax revenues. Immediate and continuing COVID-19 impacts have created a FY2020-21 projected 15% decrease in sale tax revenue from FY2019-20 mid-year and a 42% decrease in transient occupancy tax revenue. Other taxes, such as Utility Users Tax, Franchise Tax, and Business License Tax, are projected to be flat, while Property Tax is projected to increase by 4.1%. However, the recessionary impacts on

property taxes typically lag one to two years behind the beginning of a recession, so this revenue source will be closely monitored throughout the year.

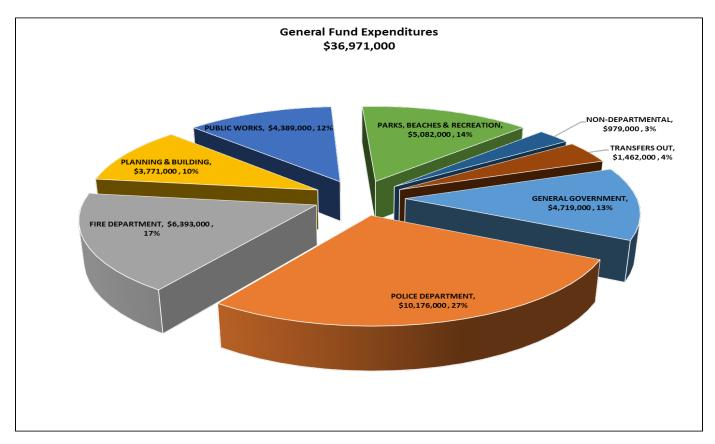
Other revenue sources that comprise Pacifica's projected General Fund revenues of \$36,971,000 include departmental program fees (such as developer fees, recreation and childcare programs, building permits, vehicle license fees, and various grants), transfers in from other funds to pay for administrative and staffing costs delivered from the General Fund to those other funds, reallocated General Fund cash balance, and other transfers in. For FY2020-21, the balanced budget is utilizing approximately \$2.1 million in one-time funding sources to balance the budget. Combined on-going and one-time revenues for the General Fund are projected to be a nominal 0.6% more than last year's mid-year adjusted revenues. The following chart shows the primary General Fund revenue sources and amounts projected for FY2020-21:



As recommended in Budget Strategy #3 above, revenue forecast uncertainties as the country slides into a recession will require a significant reexamination mid-year.

General Fund Expenditures

General Fund expenditures are budgeted to match General Fund revenues at \$36,971,000. In total, the combined on-going and one-time expenditures are increasing 1.9% in this Adopted Budget over last year's mid-year adjusted amount. Various expenditure containment measures have helped minimize expenditure growth, while continuing to honor labor contract pay increases for seven of eight bargaining units of 2% for employees for next year. The following chart shows the primary General Fund expenditure categories and amounts projected for FY2019-20:



Key Changes

As introduced in Section II of this memo, "Budget Development Strategies," the Adopted Budget includes numerous key strategies and funding actions to balance the \$1.6 million deficit projected for the FY2020-21 General Fund budget. These strategies were designed to address as prudently as possible the first year of the Coronavirus induced recession, while maintaining the City's fiscal stability and transparency, maintaining operations and critical projects, and preparing for future year budget challenges. Summaries of these key changes, as well as other changes, are as follows:

Implementation of Key Budget Development Strategies

- I. Utilization of General Fund Committed or Undesignated Reserves The Adopted Budget recommends utilization of \$2.275 million in one-time funding from the General Fund Undesignated Balance to achieve the following:
 - Replenish the compensated absences and legal reserves that were expended during FY2019-20 – \$275,000;
 - Help balance the General Fund operating deficit for FY2020-21 \$1,000,000
 - Bring the General Fund Fund Balance Commitment to the minimum policy level of 10% of General Fund expenditures as a prudent measure in preparation for budget challenges in FY2021-22 (a year from now) \$1,000,000;
 - The remaining undesignated cash balance is lowered to \$4.4 million
- II. Annual Excess ERAF Allocation The Adopted Budget recommends utilizing \$314,000 in Excess ERAF to help balance the General Fund operating deficit. In addition, \$88,000 is preallocated to the Pacifica Resource Center (\$83,000) and the Pacific Beach Coalition (\$5,000). The remainder of the anticipated \$800,000 August 2020 payment of excess ERAF would be allocated to the Disaster Accounting Fund. It is also important to note that the future of Excess ERAF allocations is questionable based on the latest state budget proposals.

- **III.** Anticipate a Comprehensive Mid-year Budget Assessment A mid-year budget review is scheduled for January 11, 2021.
- IV. Modification Regarding Status of Cannabis Revenues Cannabis program revenues have been budgeted at \$500,000 for FY2020-21.
- V. Economic Stimulus for Pacifica Businesses On [insert date], the City Council approved a one-time donation of \$50,000 to SMCStrong for Pacifica business assistance. Although not an expenditure in the FY2020-21 budget, this action is an important economic stimulus action to help Pacifica's recovery from Coronavirus impacts.
- VI. Defer Vehicle Replacement Funding The General Fund contribution of \$237,000 will be deferred to help balance the General Fund FY 2020-21 budget.
- VII. Hiring Freeze & Reclassifications A soft hiring freeze for General Fund funded positions that could result in temporary financial savings has been initiated, requiring a case by case evaluation of service impacts compared to financial savings.
- VIII. Reductions in operational budgets A 1% reduction for each department in expenditures (\$237,000 total) is included in the Adopted Budget.
- IX. Pursue Federal and State Relief from Coronavirus Impacts The Adopted Budget does not make assumptions regarding the receipt of Federal or State funding to help offset the direct and indirect financial impacts of the Coronavirus. However, should funding be received in the future, such funding could be used to offset the budget balancing strategies described above.

Implementation of Other Key Changes

The Adopted Budget includes numerous recommendations, some of which are rolled over from the FY2019-20 budget due to delays because of Coronavirus impacts, and some of which are new. They are called out here more specifically as noteworthy undertakings to help improve City operations and fulfillment of Council Goals and Priorities. Key changes in Other Funds, such as in the General Capital Improvement Fund, are summarized in the next section.

- Information Technology network improvements
- Human Resources policy development
- Budget and document management system improvements
- Economic Development Committee: funding for specific EDC workplan implementation items
- > Continuation of Plan Pacifica efforts Sharp Park Specific Plan and General Plan Update
- Beginning the Zoning Ordinance Update
- Housing Initiatives and Affordable Housing Impact Fee Study
- Coastal Hazard Mapping Update
- Flood and Sea Level Rise Resiliency Agency funding
- Heavy equipment replacement for Public Works
- > City tree maintenance

Major Funds & All Funds Budget Summary

Although budget preparation and the financial health of the City is most often focused on the General Fund, which takes in discretionary revenues, funds the majority of staff and houses the majority of City operations, there are numerous other funds that comprise the City's full financial picture. These include the Wastewater Enterprise Fund, Beach Parking Enterprise Fund, Special Revenue Funds (e.g., Gas Tax Maintenance Fund, Housing In-Lieu Fund, Parking In-Lieu Fund), Roy Davies Trust Fund, Debt Service Funds, Internal Service Funds and Capital Project Funds. These funds have a total budget of \$36M for FY2020-21. Combined with the General Fund budget, the City's total financial picture equals \$73M. The Adopted Budget includes an All Funds Adopted Budget Summary on Page AF 1.

Many of these other funds differ from the General Fund in that they might be enterprise funds restricted to certain programs, funds designated by policy or law for certain uses, or capital project funds that may at times show deficits when projects are underway prior to receiving grant funds, other reimbursements, or inter-fund loan repayments. Some highlights of major funds include:

Wastewater Enterprise Fund: More than 68% of Other Funds revenue, or \$23 Million, is for the Wastewater Enterprise Fund. Of this amount, 56% is from sewer fees to pay for wastewater services and wastewater capital projects, including operating and maintaining the Calera Creek Water Recycling Plant.

Disaster Accounting Fund (Fund 38): The Disaster Accounting Fund holds funds for disaster related expenditures, and has a FY2020-21 balance of \$2.7 million. A major source of revenues for this fund has been from insurance settlements, reimbursements from other governmental entities and on-going excess ERAF funds, as a result of the ERAF pre-allocation policy.

Capital Fund: The 2020-2021 Capital Budget consists of 20 new projects totaling \$5.79 Million and 46 ongoing projects totaling \$11 Million across multiple funds for the year. The CIP is provided in the Adopted Budget document, and includes numerous important projects such as those listed below:

- Pavement Rehabilitation and Slurry Seal Projects
- Libraries Project
- Urban Forest Review
- Beach Boulevard Seawall Study/Design
- Civic Center Remediation
- Phase 1 of Beach Boulevard Park/Plaza
- Playground Equipment Improvements and Fitness Court
- > Infrastructure Preservation Projects along Esplanade Ave.
- Storm Drainage Master Plan Update
- > Police Station Parking Lot Lighting and Pathway Improvements
- Wastewater Collection System Projects
- Anza Pump Station Rebuild

Roy Davies Trust: This fund was established and funded in 2006 with funds designated "to be kept in a segregated account for the benefit of the Pacifica Parks, Beaches and Recreation Department. The funds are to be used to help acquire, build, remodel, improve, support, and maintain, the equipment, buildings, grounds, yard, gardens and landscaped areas of various parks, beaches, and recreation areas located in Pacifica, to conduct related educational and recreation programs for the benefit of the general public..." The Fund principal can only be used for the purposes specified and can only be appropriated by a 4/5 Council majority. The fund balance at the end of FY2019-20 is projected to be \$2.9 million. The Adopted Budget includes use of Roy Davies Trust funds totaling \$600,000 to perform playground equipment improvements (\$330,000), Edgemar Park upgrades (\$60,000), a fitness court at Frontierland Park (\$160,000), and the initial phase of Beach Boulevard Park/Plaza improvements (\$50,000).

IV. FEE SCHEDULE OVERVIEW

At a public hearing on June 8, 2020, the City Council adopted a resolution approving the proposed 2020-21 Fees and Charges Schedule. The City Council first reviewed the proposed changes on May 11, 2020, with the introduction of the 2020-21 General Fund Budget. The Fees & Charges Schedule 2020-21 included in the Adopted Budget includes the following increases of note:

- > Online Convenience Established at \$3.00 per transaction
- Rockaway Beach Specific Plan Parking In-Lieu Fee \$40,260
- Sharp Park Specific Plan Parking In-Lieu Fee \$40,260
- > Unlawful Parking of Oversized Vehicle Established \$78 per infraction
- Cannabis Operation- Owner/Operator Background: Live Scan (Plus DOJ & FBI Fee) and Consultant - Established at \$330

V. CONCLUSION & LONGER TERM CHALLENGES

I am pleased to present a Adopted Budget for FY2019-20 that is balanced, transparent, accountable, prudent, and still supports forward progress on critical programs and services for the Pacifica community, despite the current economic climate due to Coronavirus impacts and the outset of a recession. Although this balanced budget includes utilizing one-time unallocated fund balance monies, it does so cautiously and in anticipation of on-going recessionary impacts in coming years. This type of bridge funding will enable the City to continue progress on numerous initiatives and projects that were begun this year prior to COVID-19's arrival, and are essential to fulfilling the following several interwoven themes defining Pacifica's future:

- 1) Articulating an Economically and Environmentally Sustainable Vision for Pacifica's Future;
- 2) Creating the Foundation for this Future Through Updated Planning Documents; and
- 3) Developing Physical and Societal Infrastructure to Allow Pacificans to Thrive Under this Vision.

The progress the City has made, and will continue to make, on all of the City Council's goals and priorities is noteworthy, especially when viewed within the financial, staffing and current pandemic constraints under which the City is operating. The FY2020-21 Adopted Budget reflects the City's resiliency in the face of these challenges. Over the past several months in responding to the Coronavirus challenges, the City has shown how it is **#PacificaStrong**, and we will carry this mantra forward into FY2020-21.

VI.ACKNOWLEDGMENTS

Preparation of the FY2020-21 Adopted Budget was a significant team effort by numerous staff. I appreciate everyone's energy, focus, and teamwork. With deep gratitude for excellent work, I would like to first recognize Assistant City Manager Lorenzo Hines, Jr. and his Finance team -- Financial Services Manager Sheila Tioyao, Accountant Mario Xuereb, and Account Technician Meg Callahan. My Executive Assistant/Deputy City Clerk Elizabeth Brooks also has been indispensable throughout this process. I also want to thank and acknowledge the efforts of the Department Directors and their staff in developing their departmental budget submittals and presentations – Police Chief Dan Steidle, Police Captain Bill Glasgo, Police Captain Chris Clements; Planning Director Tina Wehrmeister, Senior Planner Christian Murdock, and Management Analyst II Josh Montemayor; Parks, Beaches and Recreation Director Michael Perez, Recreation Manager Jim Lange, Child Care Supervisor Tracy Gilbert, and Recreation Assistant Supervisor Beth Phipps; Public Works Deputy Directors Sam Bautista and Louis Sun and their CIP team -- Senior Civil Engineer Raymond Donguines, Associate Civil Engineer Ryan Marquez, Streets Superintendent Paul Lavorini, Parks Superintendent Aren Clark, Assistant Superintendent for Plant Operations Maria Aguilar, and Collections Manager Brian Martinez; Fire Chief Ron Myers, Deputy Fire Chiefs **Ron Bravo**, Barry Biermann, and Chuck Pomicpic, Acting Deputy Fire Chief **Chuck Pomicpic**, and Supervising Administrative Analyst **Elizabeth Solis**. I would also like to recognize the other members of the Executive Team -- City Clerk **Sarah Coffey** and City Attorney **Michelle Marchetta Kenyon** for their roles in helping deliver this Adopted Budget. Finally, I would like to thank each of the City Council members for their focus, scrutiny, and difficult decision-making throughout their review of the various iterations of this budget – **Mayor Deirdre Martin**, **Mayor Pro Tem Sue Beckmeyer**, and **Councilmembers Mary Bier**, **Mike O'Neill**, and **Sue Vaterlaus**.


Sincerely,

Show

Kevin S. Woodhouse City Manager

CITY OF PACIFICA WORK PLAN 2020-2021





City of Pacifica City Council Goals Adopted April 27, 2020

- "Fiscal Sustainability" includes investing in economic development to increase revenues, funding a reserve/emergency fund, and being well prepared for grant opportunities.
- "An Engaged Community" includes taking actions to restore trust in city government, expanding communication, and building community.
- "Stewardship of City Infrastructure" includes repairing/replacing outdated city facilities such as city hall, the libraries, fire stations, etc., improving streets, and responding to impacts of sea level rise.
- "A Healthy and Compassionate Community" includes addressing affordable housing and mental health services, investigating strategies related to homelessness, and supporting youth services.
- "Environmental Sustainability" includes mapping out parks and open space, preserving hillsides and beaches, paying attention to flora and fauna needs, environmental health, and climate adaptation.
- "A Strong City Workforce Infrastructure" includes strategies to address employee retention and attraction challenges, engaging staff in decision-making, and recognizing staff.
- "Maintaining a Safe Community" includes supporting our first responders (police, fire, public works), responding to storm emergencies, protecting people, property, businesses, and our infrastructure (streets, sidewalks, storm and waste water), and engaging in emergency preparedness activities.




FY2020-21 City Council Priorities

The following 19 priorities have been adopted by the Pacifica City Council for FY2020-21. This diverse and robust work plan is intended to help fulfill the City Council's broader goals of Fiscal Sustainability, An Engaged Community, Stewardship of City Infrastructure, A Healthy and Compassionate Community, Environmental Sustainability, A Strong City Workforce Infrastructure, and Maintaining a Safe Community. In addition to these major priorities, the City continues to deliver hundreds of on-going programs and services, the totality of which represents the City's commitment to deliver exceptional programs, projects, and services to the Pacifica Community.

- 1. Begin planning and design of the Beach Boulevard Seawall and Promenade Replacement Project.
- 2. Complete implementation of the Over-Sized Vehicles Ordinance and evaluate the feasibility of a permit parking program for unhoused in motorhomes in conjunction with the efforts of the Pacifica Resource Center and the Unhoused in Pacifica Task Force.
- 3. Continue efforts to support affordable housing initiatives, including evaluation of developing an affordable housing impact fee.
- 4. Continue economic development efforts, focused on business recovery efforts following Coronavirus impacts.
- 5. Continue efforts toward construction of a new Sharp Park library and a renovated Sanchez library.
- 6. Complete a comprehensive General Plan update.
- 7. Complete a Sharp Park Specific Plan.
- 8. Complete an update to the Climate Action Plan and continue implementation of measures to reduce greenhouse gas emissions, including evaluating whether to form a City climate action committee.
- 9. Begin construction of a renovated Public Plaza along Beach Boulevard.
- 10. Begin a strategic planning process to articulate a long-term and financially sustainable vision for Pacifica.
- 11. Start the Project Initiation Document (PID) and Environmental Phase for the Manor Drive Overcrossing.
- 12. Continue Esplanade Avenue bluff erosion protection projects.
- 13. Pursue on-going advocacy efforts for Council-identified issues of importance to Pacifica but which are not specific City projects.
- 14. Continue process to evaluate the feasibility of a potential bike park.
- 15. Complete further study of the Safe and Sane Legal Fireworks program.
- 16. Implement litter strategies.
- 17. Evaluate the City Tree Program and Heritage Tree Ordinance.
- 18. Evaluate and remediate Civic Center facility health and safety issues.
- 19. Continue other on-going priority projects from previous years.

GENERAL FUND BUDGET SUMMARY AND DEPARTMENT BUDGET DETAIL 2020-2021



ADOPTED

City of Pacifica 2020-2021 Adopted General Fund Budget Summary

By Consolidated Revenue Source and Department

	BY %		2019-20 ADOPTED BUDGET		2019-20 MID-YEAR BUDGET		2019-20 VID-19 IMPACTED AR END BUDGET		2020-21 ADOPTED BUDGET
REVENUES	-								
PROPERTY TAXES	36%	\$	12,585,000	\$	12,785,000	\$	12,790,000	\$	13,311,000
SALES TAX	5%		2,221,000		2,337,000		2,191,000		1,984,000
TRANSIENT OCCUPANCY TAX	3%		2,090,000		2,090,000		1,494,000		1,202,000
OTHER TAXES	13%		4,157,000		4,701,000		4,636,000		4,735,000
DEPARTMENT/PROGRAM	35%		12,982,000		12,573,000		11,622,000		12,949,000
TRANSFER IN - COMPENSATED	0%				200,000		200,000		
TRANSFERS IN-CC Reserve	0%						199,000		63,000
GRANTS	1%		160,000		160,000		-		310,000
USE OF GF - Undesignated	3%						359,600		1,000,000
USE OF GF - Planning Fees	1%		660,000		660,000		310,000		370,000
TRANSFER IN - ERAF	1%								314,000
TRANSFERS IN	2%		1,269,000		1,245,000		1,245,000		733,000
TOTAL GENERAL FUND SOURCE OF FUNDS	;	\$	36,124,000	\$	36,751,000	\$	35,046,600	\$	36,971,000
EXPENDITURES									
GENERAL GOVERNMENT*		\$	4,739,000	\$	4.839.000	\$	4,474,000	\$	4,719,000
POLICE DEPARTMENT		•	10,204,000	•	10,204,000	*	10,333,000	•	10,176,000
FIRE DEPARTMENT			6.636.000		6.636.000		6.674.000		6,393,000
PLANNING & BUILDING			3,558,000		3,558,000		2,474,600		3,771,000
PUBLIC WORKS			3,863,000		3,933,000		3,966,000		4,389,000
PARKS, BEACHES & RECREATION			5,120,000		5,120,000		5,120,000		5,082,000
NON-DEPARTMENTAL			852,000		852,000		852,000		979,000
TRANSFERS OUT			1,153,000		1,153,000		1,153,000		1,462,000
TOTAL GENERAL FUND USE OF FUNDS	-		36,124,000	\$	36,295,000	\$	35,046,600	\$	36,971,000
NET SURPLUS (DEFICIT)		\$	-	\$	456,000	\$	-	\$	-

*Includes City Council, City Manager/City Clerk, City Attorney, Finance, Human Resources, and Information Technology



General Government combines the services and activities of the City Council, the City Manager's Office, the City Attorney's Office, Economic Development and the City Clerk, and all administrative functions.

Description of Department

The 5-Member City Council is elected at-large to serve 4-year terms. The City Manager is appointed by the City Council and serves as the Chief Executive Officer. The City Clerk supports Council meetings, and manages all election-related activity. Economic Development supports the attraction, retention, and nurturing of the business community. Finance manages accounting, payroll and business license activities, prepares the budget and coordinates the annual audit. Information Technology manages all technology needs. Human Resources manages employee recruitment and hiring, disciplinary action needs, manages city-wide training and supports the labor negotiations process. The City Attorney's Office advises the City Council and staff in all legal matters.

	Adopted 2019-2020	Adopted 2020-2021
General Fund Expenditures		
City Council	\$ 163,000	\$ 165,000
City Manager/City Clerk	1,143,000) 1,215,000
City Attorney	554,000	500,000
Economic Development	260,000	258,000
Finance	973,000	961,000
Information Technology	913,000	908,000
Human Resources	731,000) 712,000
General Fund Expenditure Total	\$ 4,739,000	\$ 4,718,000
General Fund Cost Recovery		
General Fund Expenditure Total	\$ 4,739,000	\$ 4,718,000
General Fund Revenues Total	\$ 135,97 ²	
Cost Recovery	3%	3.8%
Total Staffing for Department		
Funded FTE	16	6 16

We strive to manage and support the overall guidance of City operations with the highest integrity, greatest efficiency and most robust responsiveness possible.



- -

. .

- -

. .

The Pacifica Police Department is committed to serving all citizens with the highest standards of ethics, professionalism, respect and fairness. We are committed to the safeguarding of constitutional guarantees; the preservation of peace, order and safety by fair and practical enforcement of laws and ordinances; and the prevention of crime through a proactive and collaborative effort with the community. Our goals are to solve problems in the community by encouraging a mutually beneficial relationship, to provide the highest level of professional service to all and to maintain our *tradition of community service*. We recognize our authority is derived from the people we serve.

Department Divisions

The Department has two divisions, Field Services and Investigations/Administration. Patrol Services, Traffic and Community Policing are in the Field Services Division. Records, Fiscal Management, Training, Technical Support, Investigations, Juvenile, Evidence, Property and Communications are in the Investigations/Administration Division. Police Reserves, Explorers and Citizen Volunteers also provide key assistance with several of these programs.

	Adopted	Adopted
	2019-2020	2020-2021
General Fund Expenditures:		
Juvenile Services	\$ 328,670	\$ 347,000
Investigation Services	1,084,931	1,324,000
Narcotics Task Force	80,972	82,000
Communications	825,504	836,000
Records	530,353	569,000
Disaster Preparedness	193,240	218,000
Patrol Services	6,810,637	6,500,000
Traffic Safety Services	295,272	238,000
Crime Prevention	53,930	61,000
General Fund Expenditure Totals	\$10,203,510	\$10,175,000
General Fund Cost Recovery:		
General Fund Expenditure Total	\$10,203,510	
General Fund Departmental Revenue Total	\$ 166,000	\$ 216,000
Cost Recovery	1.6%	2.1%
Total Staffing for Department (FTE)		
Funded FTEs	37	37

It is the mission of the men and women of the Pacifica Police Department to protect and serve the members of the community with the highest level of commitment, ethics and professionalism.



City of Pacifica 2020 – 2021 Budget NORTH COUNTY FIRE AUTHORITY

The North County Fire Authority's mission is to protect life, property, and the environment from fires, accidents, medical emergencies and disasters through training, public education, fire prevention and emergency response. NCFA provides emergency response to fires, basic and advanced life support pre-hospital care, vehicle accidents, technical rescues, hazardous materials, explosions, floods, earthquakes and non-emergency public service calls, through a consistent state of readiness and in meeting identified performance measurements. NCFA goals are customer service, high performance organization, delivery of services & programs meeting the needs of people, and community focused activities and ventures.

NCFA Bureaus and Divisions

The North County Fire Authority provides fire services to 3 cities: Daly City, Brisbane, and Pacifica. It consists of the Operations Bureau, Administrative Services Bureau, and Support Services Bureau.

	Adopted 2019-2020	Adopted 2020-2021
General Fund Expenditures		
Fire Emergency Services	\$6,154,000	\$5,898,000
Fire Non-Emergency Services	150,000	155,000
Paramedic Services Coordinator	332,000	340,000
General Fund Expenditure Total	\$6,636,000	\$6,393,000
General Fund Cost Recovery		
General Fund Expenditure Total	\$6,636,000	\$6,393,000
General Fund Department Revenue Total	529,000	529,000
Cost Recovery	8.0%	8.3%
Total Staffing for Department		
Funded FTEs	26	26



City of Pacifica 2020 – 2021 Budget PLANNING DEPARTMENT

Our mission is to provide Planning and Building services for current development proposals in the timeliest manner possible, and to provide Code Enforcement services to ensure compliance with applicable City laws. To provide long range planning services to the community, with an emphasis on commercial and economic development, while preserving the City's natural assets; and to ensure opportunities for citizen participation in the land use planning process.

Department Divisions

The Department has three functional divisions, Planning, Building and Code Enforcement. The Planning Division supports and implements the Pacifica General Plan and associated development regulations including the processing of all planning and zoning entitlement applications, providing services related to long range planning and special projects consistent with adopted Council Goals. The Building Division issues permits for all new construction and provides plan check and inspection services. The Code Enforcement division investigates formal complaints received from the general public.

	Adopted 2019-2020	Adopted 2020-2021
General Fund Expenditures		
Planning	\$ 2,452,000	\$ 2,555,000
Building Services	784,000	887,000
Code Enforcement	322,000	329,000
General Fund Expenditure Total	\$3,558,000	\$3,771,000
General Fund Cost Recovery		
General Fund Expenditure Total	\$3,558,000	\$3,771,000
General Fund Department Revenue Total	\$1,938,000	\$2,101,000
Cost Recovery (2016-17 corrected) 54%	54%	56%
Total Staffing for Department		
Funded FTEs	8	8



PUBLIC WORKS DEPARTMENT

The Department of Public Works maintains and repairs City infrastructure and Wastewater Treatment Operations in an efficient and cost-effective manner while providing a high level of customer service and a safe work environment for city employees; maintains parks, play fields and medians throughout the City; keeps streets and trails clean and well-maintained; coordinates the tree program; cleans beaches for all to enjoy; handles the City Beautification program; and provides safe and reliable means of transportation, facilities and equipment for City depts.

Department Divisions

Wastewater Treatment Operations includes the operation of the Calera Creek water treatment plant and management of the collection system. Field Services oversees the maintenance of city streets, parks, tress, vehicles and public facilities. Engineering manages public infrastructure projects, transportation planning and traffic engineering, and provides emergency management technical services during natural disasters and maintenance and repair of the City's infrastructure. The 55 Public Works Department staff are supported from a number of funds; shown here is the General Fund portion only. The Wastewater budget will be shown separately. The 2017-18 Public Works budget represents a consolidation of staff and related costs previously in other funds with the staffing in the General Fund. The additional expenditures will be supported by transfers from the previous funds.

	Amended	Adopted
	2019-2020	2020-2021
General Fund Expenditures		
Engineering Services	\$1,024,866	1,091,382
Streets and Traffic Maintenance	1,047,943	1,171,574
Street Tree Services	287,670	290,449
Building Maintenance	499,355	525,154
Municipal Pier and Beach Maintenance	220,444	221,015
City Parks and Playfields	813,403	1,049,331
Street Light Services	39,103	40,096
General Fund Expenditure Total	\$3,932,784	\$4,389,000
General Fund Cost Recovery		
General Fund Expenditure Total	\$ 3,932,784	\$ 4,389,000
General Fund Department Revenue Total	1,073,000	1,000,000
Cost Recovery	27%	23%
Total Staffing for Department		
Funded FTE's	27.5	27.5



City of Pacifica 2020 – 2021 Budget PARKS, BEACHES AND RECREATION

Our mission is to foster human development; promote health and wellness; strengthen safety and security by providing programs for children, youth and adults to play and learn through positive recreational experiences.

Department Divisions

The Department is made up of support/administrative services and three main program divisions that provide recreation and human services to the community. These divisions are Recreation, Child Care and Senior Services. The department also has very robust Senior and Youth volunteer programs.

	Amended	Adopted
	2019-2020	2020-2021
General Fund Expenditures		
Departmental Support	\$ 302,867	\$315,805
Community Center	229,828	\$225,242
Cultural Arts	4,544	\$3,286
Elementary Age Rec Services	208,917	\$107,265
Teens & J-Teens Rec Services	90,650	\$87,246
Adult Sports Services	450	\$450
Senior Services	230,625	\$210,124
Instructional Class Service	138,404	\$96,573
Recreation Swimming	419,868	\$370,414
Swim Team	157,886	\$155,213
Special Community Rec Services	99,500	\$98,921
Seniors in Action Title IIIB	64,368	\$88,760
Seniors in Action C-1 Meals	162,723	\$163,660
Seniors in Action Meals on Wheels	208,997	\$244,956
Preschool & School Age Services	1,420,296	\$1,139,874
Latchkey Program	431,882	\$432,745
State Preschool	557,392	\$796,350
General Wrap Around Program	101,626	\$104,872
Sub Contract Grant	239,403	\$387,167
Recreation Preschool	52,971	\$53,366
General Fund Expenditure Total	\$ 5,123,197	\$5,082,292
General Fund Cost Recovery		
General Fund Department Expenditure Total	\$5,123,197	\$5,082,292
General Fund Department Revenue Total	\$4,629,940	\$3,873,900
Child Care Reserve Funds Used	0	0
Cost Recovery	90.3%	76%
Total Staffing for Department		
Total FTEs	27	31
Total Part-Time Staff Members	110	110

ALL FUNDS SUMMARY 2020-2021



ADOPTED

City of Pacifica All Funds Budget Summary - *Adopted* Fiscal Year 2020-2021

	IT 2020-2021	Estimated Ending Fund Balance 6/30/2020	Proposed Revenues/ Transfers In 2020-2021	Proposed Expenditures/ Transfers Out 2020-2021	Estimated Ending Fund Balance 6/30/2021
Fund # F	Fund Name				
01	General Fund (undesignated)	\$4,404,338	\$36,971,000	\$36,971,000	\$4,404,338
38	Disaster Accounting Fund (undesignated reserve) Prior Excess ERAF - Fund Reserve \$3,617,000	2,736,932	-	- 283,000	2,736,932
Special Rev	venue Funds				
07 10 16 24 25	Supplemental Law Enforcement Svcs Fund Gas Tax Maintenance Fund NPDES Stormwater Fund Housing In-Lieu Fund Parking In-Lieu Fund	226,225 325,710 26,839 260,289 130,591	100,000 1,546,566 230,500 - -	243,359 1,843,984 178,775 15,000	82,866 28,292 78,564 245,289 130,591
	-				
09 12 14 19 22 23 26 31 Debt Servi 40 Trust Fund	Debt Service Fund	1,009,548 501,008 923,836 669,640 1,359,444 453,539 554,771 13,317 22,759	2,602,754 150,000 520,404 327,560 306,046 75,000 100,000 - \$2,557,000	2,360,260 134,263 520,404 309,595 305,000 - 200,000 120,000 \$2,557,000	1,252,042 516,745 923,836 687,605 1,360,490 528,539 454,771 (106,683) 22,759
27 28	Roy Davies Trust Fund PB&R Special Revenue	2,897,934 1,785,578	8,000	850,000	2,055,934 1,728,978
20		1,700,570	0,000	02,000	1,720,370
Enterprise			A 40 740 007		
18 34	Sewer Charge Fund Sewer Facility Construction Fund** Total WWTP Funds	1,550,220 23,464,220 25,014,440	\$18,713,937 4,100,000 22,813,937	\$18,713,937 4,100,000 22,813,937	1,550,220 23,464,220 25,014,440
35	Beach Parking Enterprise Fund	110,599	\$535,000	\$534,167	111,432
Internal Se	rvice Funds				
	7 Self Insurance Funds	2,441,056	1,200,000	1,550,000	2,091,056
71, 72	Motor Pool Funds	2,688,383	\$993,641	\$1,110,232	2,571,792
	TOTAL - ALL FUNDS	48,556,776	71,043,408	72,962,576	46,920,607

NOTES

*These fund balances contain the impact of an Interfund loan from Fund 09 to Fund 22 of \$2,218,700, approved by Council in November 2003. It has come to our attention that interest is due on this loan. The related staff report indicated repayment of 2.0% annual interest on the principal, payable from Fund 22 to Fund 9. Staff is currently working to calculate current interest and balance of the debt.

**Revenues for 2020-21 include \$400,000 loan repayment from the General Fund for prior Pension Obligation Bond related loan.



ALL FUNDS

- **01. General Fund** holds general tax revenues such as property tax and sales tax as well as department revenues from fees and charges, and the majority of operational expenses for service delivery.
- **38. Disaster Accounting Fund** shows both revenues (from grants and other reimbursements) and expenditures associated with catastrophic events occurring in the City.

SPECIAL REVENUE FUNDS

- **07. Supplemental Law Enforcement Services Fund** provides funding for front-line law enforcement operations. Funds are allocated by the State Controller to counties and distributed from the County Controller to the City of Pacifica on a monthly basis.
- **10. Gas Tax Maintenance Fund** accounts for receipts and expenditures of money apportioned under Streets and Highway Code Sections 2105, 2106, 2107.5 of the State of California, which must be used for street and highway purposes. This fund is officially called the Highway Users Tax Fund and is distributed on a per capita basis based on the sale of fuel and the State tax that is assessed on fuel purchases. This money must be appropriated towards research, planning, construction, improvements, maintenance, and operation of public streets and highways (and their related public facilities for non-motorized traffic), including mitigation of their environmental effects, compliance with the American Disabilities Act (ADA), payment for property taken or damaged for such purpose, and the administrative costs necessarily incurred in the foregoing process.
- **16. NPDES Stormwater Fund:** The National Pollutant Discharge Elimination System (NPDES) Stormwater Fee is a parcel based tax that pays for stormwater pollution prevention infrastructure and activities necessary to comply with the requirements of the NPDES permit. These infrastructures include trash capture devices, trash separators, etc., while the activities include stormwater clean-up, regular street sweeping, erosion control, implementation of Best Management Practice (BMP) and public information programs.
- **24.** Housing In-Lieu Fund: Accounts for receipts from fees imposed on developers to provide for affordable housing improvements.
- **25.** Parking In-Lieu Fund: Accounts for receipts and expenditures from fees imposed on developers to provide for parking facilities improvements.

26. Park In-Lieu Fund: The Park and Recreational Fees are imposed on private residential development projects to purchase and construct additional parks, recreational facilities, and open space to offset the impact on the need for these facilities created by new residential development. These improvements and land acquisitions include parks, mini parks, beach areas, land acquisitions, open space, sport fields, tot lots, play equipment, rehabilitation of existing facilities and other related facilities and improvements.

CAPITAL PROJECT FUNDS

- **09. Street Construction Fund:** Supported by Measure A tax dollars voted on by residents of San Mateo County since 1988. These funds are used to maintain local streets and roads by paving streets, repair potholes and sidewalks, promote and operate alternative modes of transportation such as shuttles, bicycling and pedestrian programs. It also can be used to develop and implement traffic operations and safety projects such as signal coordination, bike and pedestrian safety projects that eliminate hazardous conditions and acquiring right-of-way.
- 12. Highway 1 Improvement Fund: Imposes a fee on private developments to defray the costs of constructing traffic congestion relief improvements along Highway 1 from Westport Drive to the southern city limits. These improvements are necessary to handle the increase in traffic volume resulting from future building activity in the city. They include construction of necessary frontage roads, bicycle/pedestrian paths and appurtenances.
- **14. Manor Drive Improvement Fund:** The Manor Drive/Palmetto Avenue/Oceana Boulevard Intersections Improvement Fees are imposed on private development projects, north of Paloma Avenue, to pay for improvements at the Manor Drive overcrossing to adequately handle the traffic volumes based on future development within the area. These improvements include the possible signalization and widening of the Manor Drive overcrossing, provide sidewalks, guardrails, traffic striping and signing.
- **19. Planned Local Drainage Fund:** The Planned Drainage Facilities Fee is imposed on private development projects to defray the costs of constructing and/or upgrading stormwater drainage facilities, required to adequately handle the increased flows resulting from future building activity within the city. These include capacity increasing storm drainage improvements within existing creeks, channels, reservoirs, storm drain lines, culverts, catch basins, drainage swales, pump stations, headwalls, etc.
- 22. Capital Improvement Fund: The Capital Improvement Fee is imposed on private development projects to defray the costs of constructing capital improvements required to accommodate the increased need for community services resulting from future building activity in the city. Samples of capital improvements projects include construction of the Palmetto Streetscape, Civic Center, New Library, Fire Stations, etc.
- **23.** Frontierland Remediation: The Frontierland Park remediation fee is used by the City to fund remediation efforts related to the closed landfill site at this location. Recology of the Coast, the City's recyclable/organic materials and solid waste collection franchisee pays the City a remediation fee of \$6,250 per month (\$75,000 annually).

31. Pacifica Library Fund: This fund is used to track sources and uses of funds related to the construction of Pacifica's Library.

DEBT SERVICE FUND

40. Debt Service Fund: Holds revenues and expenses associated with bond payments.

TRUST FUND

- 27. Roy Davies Trust Fund: Established in 2006 when \$3.9 million was distributed to the City of Pacifica a lump sum above the \$3.45M (\$450,000) was used to pay for Community Center roof and Fairmont Park/Site improvements. The money was distributed to the City of Pacifica "to be kept in a segregated account for the benefit of the Pacifica Parks, Beaches and Recreation Department. The funds are to be used to help acquire, build, remodel, improve, support, and maintain, the equipment, buildings, grounds, yard, gardens and landscaped areas of various parks, beaches, and recreation areas located in Pacifica, to conduct related educational and recreation programs for the benefit of the general public..." Interest earned has been used for departmental operations; the principal can only be used for the purposes specified and can only be appropriated by a 4/5 Council majority.
- 28. PB&R Special Revenue: This is a depository for various donations specifically designated for Park, Beaches, and Recreation activity. Examples include donations from the Donna P. Janvier Charitable Remainder Trust which has scheduled distributions totaling approximately \$131,000 (\$129,000 received to date) designated for the Pacifica Senior Center.

ENTERPRISE FUNDS

- 18. Sewer Charge Fund: Accounts for all revenue (except connection charges) generated by operations, and all expenditures (including Debt Service) associated with operating and maintaining the Calera Creek Water Recycling Plant and the sanitary sewer collection system.
- **34.** Sewer Facility Construction Fund: Receives all revenues associated with connection fees and accounts for Capital Improvement Projects expenditures associated with plant and collections system projects.
- **35.** Beach Parking Fund: Accounts for all revenues and expenses associated with the Beach Parking program started in August 2013.

INTERNAL SERVICE FUNDS

65, 66, 67. Self-funded Dental Plan & Insurance Funds:

Represents funds set aside to cover employee dental expenses and insurance deductibles for liability and worker's compensation.

71, 72. Motor Pool Operations and Replacement Funds:

These funds support the day to day operation and maintenance of city vehicles and equipment. This fund pays for fuel costs, scheduled maintenance, repairs, body work, and other mechanical and electrical work on city vehicles and equipment. Additionally, these funds pay for the purchase of replacement of vehicles and equipment. Money is collected from city departments assigned with vehicles and equipment to support this fund.

PENSION OBLIGATION BONDS LOAN AND REPAYMENT PLAN 2020-2021



ADOPTED

		Α		В		С		D		E
	Interest on New									
					Ν	lew Balance		Balance	Re	vised Balance
Year		Balance		Payment		(A - B)		(C x .5%)		(C + D)
2017-18*	\$	2,138,074	\$	(170,682)	\$	1,967,393	\$	9,836.96	\$	1,977,230
2018-19	\$	1,977,230	\$	(146,817)	\$	1,830,413	\$	9,152.07	\$	1,839,565
2019-20	\$	1,839,565	\$	(360,000)	\$	1,479,565	\$	7,397.83	\$	1,486,963
2020-21	\$	1,486,963	\$	(400,000)		1,086,963	\$	5,434.81	\$	1,092,398
2021-22	\$	1,092,398	\$	(400,000)	\$	692,398	\$	3,461.99	\$	695 <i>,</i> 860
2022-23	\$	695,860	\$	(400,000)	\$	295,860	\$	1,479.30	\$	297,339
2023-24	\$	297,339	\$	(297,339)	\$	-				
Totals			\$	(2,174,837)			\$	36,762.95		
*Original Balar	nce (i	ncludes Interest)								

Revised Repayment Plan for the General Fund - Wastewater Enterprise Loan

MASTER FEE AND CHARGES SCHEDULE 2020-2021



ADOPTED

City of Pacifica Fees & Charges Master Schedule								
Fee Description	Adopted	Previously Adopted						
CITY CLERK City Council Agenda Packets								
Photocopies (per page)	\$0.25	\$0.25						
Storage Media Fee (CDs, thumb drives, etc.)	\$15.00	\$5.00						
Photocopies	Per page Fee	Per page Fee						
8 1/2" x 11"; \$0.25/black; \$1.00/color 8 1/2" x 14"; \$0.50/black; \$1.50/color								
11" x 17"; \$1/black; \$2/color 24" x 36" or larger; \$3/sq ft - black; \$4/sq ft - color	" " Per Square Foot Fee	" " Per Square Foot Fee						
Appeals to the City Council	\$514.50	\$500.00						
11" x 17"; \$1/black; \$2/color 24" x 36" or larger; \$3/sq ft - black; \$4/sq ft - color	Per Square Foot Fee							

City of Pacifica Fees & Charges Master Schedule							
Fee Description	Adopted	Previously Adopted					
FINANCE							
Fireworks Permit							
Part 1 (Per Booth due March 31	\$787.00	\$787.0					
	8% of gross receipts due	8% of gross receipts due					
Part 2	September 1	September 1					
	See the Finance	See the Finance					
	Department for fee	Department for fee					
Business License	calculation	calculation					
Sidewalk Vendor Permit Fee	s \$100	\$10					
	\$100	\$10					
Online Payment Convenience Fee	\$3.00						
Marijuana Retail/Wholesale Business License	\$500	\$50					
Photocopies (per page	\$0.25	\$0.2					
Storage Media Fee (CDs, thumb drives, etc.		\$5.0					
On Website	e Free	Free					
Non-Sufficient Funds Charge	2 2 2 5.00	\$25.0					
Short Term Rental Application Fee	\$150.00	\$150.0					

City of Pacifica Fees & Charges Master Schedule		
e Description JBLIC WORKS	Adopted	Previously Adopted
Encroachment permits and inspection; hourly charge rate basis	\$222.00	\$216
Sidewalk repair and street openings by private contractor; hourly charge rate basis	\$222.00	\$216
Penalties		
Unpermitted construction work	Double Engineering PermitCost	Double Engineering Perr C
Publication vending machine permit	\$482.00	\$468
City Maps 24" x 36'	Don Course Fast Fast	Dor Cruzera Faat
Printed: 24" x 36" or larger; \$3/sq ft - black; \$4/sq ft - color Electronic Copy on CD	Per Square Foot Fee \$15/CD	Per Square Foot \$15,
Electronic Copy on USB Portable Thumb Drive	\$15/CD \$51/4MB Drive	\$15, \$51/4MB D
	321/41VID DITVE	501/41VID D
Photocopies	Per page Fee	Per page
8 1/2" x 11"; \$0.25/black; \$1.00/color		
8 1/2" x 14"; \$0.50/black; \$1.50/color		
11" x 17"; \$1/black; \$2/color		
24" x 36" or larger; \$3/sq ft - black; \$4/sq ft - color	Per Square Foot Fee	Per Square Foot
Engineering Standard Drawing		
Picked up	Per page fee	Per page
Mailed (Regular mail -Series 100)	Per page fee + Mailing	Per page fee + Mai
Mailed (Regular mail -Series 200)	Per page fee + Mailing	Per page fee + Mai
Mailed (Regular mail -Series 300)	Per page fee + Mailing	Per page fee + Mai
Street Excavation Handbook	\$35.00	\$34
General		
Heritage Tree Permit (removal, destruction, or substantially trim); hourly charge		
	\$222.00	
Heritage Tree Permit Appeal Fee	\$399.00	\$388
General Engineering Development Application Reviews; hourly charge	\$222.00	\$216
Residential and non-residential public improvement plan checking and inspection; hourly charge	\$222.00	\$216
Final Subdivision Map Checking. Staff may require an initial deposit equivalent to	\$2,226 initial deposit;	\$2,163 initial depo
10 hours minimum. All costs for contract or consultant services including legal	charged at the rate of	-
shall be charged separately to the applicant as additional cost and may require additional deposit.	\$222/hour	\$216/h
Certificate of Compliance, notices of violation, property mergers, parcel map		
waivers, minor boundary line adjustments, reversions to acreage, and parcel map		
checking; hourly charge. Staff may require an initial deposit equivalent to 10	\$2,226 initial deposit;	\$2,163 initial depo
hours minimum. All costs for contract or consultant services including legal shall	charged at the rate of	charged at the rat
be charged separately to the applicant as additional cost and may require	\$222/hour	\$216/h
additional deposit. Applicant shall pay full consultant services cost plus 10% of contract amount for administration	. ,	, , ,
Street/curb openings by utilities; hourly charge	\$222.00	\$216

City of Pacifica Fees & Charges Master Schedule		
Fee Description PUBLIC WORKS	Adopted	Previously Adopted
Right of Way/Street Vacations; hourly charge. Staff may require an initial deposit equivalent to 10 hours minimum. All costs for contract or consultant services including legal shall be charged separately to the applicant as additional cost and may require additional deposit. Applicant shall pay full consultant services cost plus 10% of contract amount for administration	\$2,226 initial deposit; charged at the rate of \$222/hour	-
Subdivision Improvement Plan check and construction inspection, hourly charge. Staff may require an initial deposit equivalent to 10 hours minimum. All costs for contract or consultant services shall be charged separately to the applicant as additional cost and may require additional deposit. Applicant shall pay full consultant services cost plus 10% of contract amount for administration	, \$2,226 initial deposit; charged at the rate of \$222/hour	charged at therate \$216/ho
Applicant shall pay full consultant services cost plus 10% of contract amount for administration	10% adminfee	
Barricade Rentals for Block Party (8 Barricades Minimum)		
Surface Mining and Reclamation Annual Inspection Fee; hourly charge		\$216.0
Surface Mining Violation (found during inspection)		
Paint Driveway Curb Tips	\$222.00	\$216.0
Pollution Prevention Inspection Fee, Hourly charge, Per Municipal Code Sec. 6- 12.301	\$222.00	\$216.0
New Construction Development Impact Fees		
Highway 1 Improvement Fee (PMC 8-15.04)	As required by Pacifica	As required by Pacifica
Contact Engineering Division for fee calculation	Municipal Code PMC 8- 15.04	Municipal Code PMC 8-15.0
In-Lieu Park Dedication Fee (PMC 10-1.803 and 8-19.02)	As required by Pacifica	As required by Pacifica
Contact Engineering Division for fee calculation	Municipal Code PMC 10- 1.803 and 8-19.02	Municipal Code PMC 10-1.80 and 8-19.02
Oceana/Manor/Palmetto Mitigation Fee (PMC8-18.04)	As required by Pacifica	
Contact Engineering Division for fee calculation	Municipal Code PMC8- 18.04	As required by Pacifica Municipal Code PMC8-18.0 4
Capital Improvement Fee	As required by Pacifica	As required by Pacifica
Contact Building Department for fee calculation	Municipal Code Title 7, Chapter 4.	Municipal Code Title 7, Chapter 4.
Subdivision Drainage Fee (PMC 7-4.101)	As required by Pacifica	As required by Pacifica Municipal Code PMC 7-4.10
Contact Engineering Division for fee calculation	Municipal Code PMC 7- 4.101	
Rockaway Beach Specific Plan Parking In-Lieu Fee (PMC 3-13.02(d)(6), Updated by Resolution 22-2020)	\$40,260	-
Per Parking Space. (Fee adjusted each year based on CCI.)		
Sharp Park Specific Plan Parking In-Lieu Fee (Established by Resolution 25-2020)	\$40,260	-
Per Parking Space. (Fee adjusted each year based on CCI.)	<u> </u>	

City of Pacifica				
Fees & Charges Master Schedule				
ee Description	Adopted	Previously Adopted		
LANNING				
Planning Division				
Planning / Engineering Hourly Rate	\$222	\$2		
All development applications shall require a deposit based on estimated number of staff hours to process an application (including materials, postage, etc.). The deposit will be expended during application processing according to the adopted hourly rate, billed at each quarter hour. Additional funds may be requested if necessary. Remaining deposit will be returned at project completion.	Deposit based on			
City Attorney's Review of Projects and Permits - If necessary, an additional deposit amount will be required for City Attorney review of projects.	Deposit based on estimated number of attorney hours. Hourly cost of Contract Attorney Payment of deposit and	estimated number attorney hours. Hou cost of Contract Attorr Payment of deposit a		
	staff hourly rate as	-		
Study Sessions - payment of deposit and staff hourly rate as stipulated above.	stipulated above	stipulated abo		
Request for extension of Development Application permits	\$666	\$6		
County Clerk and California Department of Fish and Wildlife. These fees are pass through to other agencies and amounts are not controlled by the City of Pacifica. See Planning Division staff for current fee schedules or visit https://www.wildlife.ca.gov/Conservation/CEQA/Fees Specialized Planning Services inc. Environmental Document Preparation with Supporting Technical Studies	Fees as adopted by State of California and San			
Applicant shall pay full consultant cost.	Full Contract amount	Full Contract amount		
General Planning Fees				
	\$222/hr, plus actual	\$216/hr, plus act		
General Research Fee	material cost	material c		
	\$111	\$:		
Business License request for zoning consistency	New fee required if License is denied and resubmitted	New fee require License is denied a resubmit		
Home Occupation Permits	\$111.00	\$109		
······································				
Other Administrative Permits; hourly cost plus actual material cost.	\$222/hr	\$216		
, ,	See Building Division	See Building Divis		
General Plan maintenance fee		section of sched		
Review of Building Permit	\$222/hr	\$216		
Zoning verification letter	\$111.00	\$109		
Biennial Wireless Communications Facility Certification (PMC 9-4.2608(a)(7)		\$216		
Banner /Temporary Signage Requests (private property)	\$111.00	\$109		
Requests for Public Necessity and Convenience Determinations for ABC License	\$222	\$216		
Special Events on Private Property		\$216		
	\$666.00, plus \$500	\$648.00, plus \$5		
Pumpkin /X-Mas Tree Lots		refundable depo		
Requests for Address Assignment/Change	\$222	\$2		

City of Pacifica Fees & Charges Master Schedule		
Fee Description	Adopted	Previously Adopted
PLANNING	•	
Growth Management Allocations pursuant to PMC Title 9, Chapter 5	\$222	\$21
	· · · ·	· · ·
	Deposits and payment of	Deposits and payment o
	actual costs based on	actual costs based o
	estimated number of staff	estimated number of stat
	hours, Hearing Officer	hours, Hearing Office
	costs, and City Attorney	costs, and City Attorne
Mobile Home Fair Return Adjustment Requests	costs.	cost
General		
	Actual Cost of	Actual Cost o
Planning Agenda Packets, Planning Related Documents, and oversized plan sets	Reproduction	Reproduction
	Publisher's Cost + 10%	Publisher's Cost + 10
Code Books or Other Technical Manuals	Handling Fee	Handling Fe
Building Division		
Building Permit Fee (Based on Dollar Valuation)**		
\$1.00 to \$500	\$63	\$6
	\$63.00 for first \$500 plus	\$61.00 for first \$500 plu
	\$4.00 for each additional	\$4.00 for each additiona
\$501 to \$2,000	\$100 or fraction thereof.	\$100 or fraction thereo
	\$127.00 for first \$2,000	\$123.00 for first \$2,00
	plus \$19.00 for each	plus \$19.00 for eac
	additional \$1,000 or	additional \$1,000 c
\$2,001 to \$25,000	fraction thereof.	fraction thereo
	\$556.00 for first \$25,000	\$540.00 for first \$25,00
	plus \$17.00 for each	plus \$17.00 for eac
	additional \$1,000 or	additional \$1,000 c
\$25,001 to \$50,000	fraction thereof.	fraction thereo
	\$992.00 for first \$50,000	\$964.00 for first \$50,00
	plus \$9.00 for each additional \$1,000 or	plus \$9.00 for eac
\$50,001 to \$100,000		additional \$1,000 c fraction thereo
\$50,001 (0 \$100,000	fraction thereof. \$1,489.00 for first	\$1,447.00 for firs
	\$1,489.00 for first \$100,000 plus \$8.00 for	\$1,447.00 for firs \$100,000 plus \$8.00 fc
	each additional \$1,000 or	each additional \$1,000 c
\$100,001 to \$500,000	fraction thereof.	fraction thereo
\$100,001 (0 \$500,000	\$4,973.00 for first	\$4,833.00 for firs
	\$500,000 plus \$6.00 for	\$500,000 plus \$6.00 fc
	each additional \$1,000 or	each additional \$1,000 c
\$500,001 to \$1,000,00	fraction thereof.	fraction thereof
	\$7,812.00 for first	\$7,592.00 for firs
	\$1,000,000 plus \$5.00 for	\$1,000,000 plus \$5.00 fo
	each additional \$1,000 or	each additional \$1,000 o
\$1,000,000 and above	fraction thereof.	fraction thereo
** Building Valuation Data is published by the ICC. Construction cost valuation		
is adjusted by the Building Cost Index (BCI) in the San Francisco Bay Area,		
published in the Engineering News Record (ENR) by McGraw-Hill Publishing		
Company.		
Plan Check and Other Building Permit and Inspection Fees		
Plan Check fee	65% of Permit Fee	65% of Permit Fe

City of Pacifica Fees & Charges Master Schedule		
ee Description	Adopted	Previously Adopted
PLANNING		
	Fees shall be calculated at	Fees shall be calculated a
Building Standards Administrative Fee	a rate of \$4 per \$100,000	a rate of \$4 per \$100,000
\$1– 25,000 valuation = \$1 fee	of permit valuation, but	of permit valuation, but
\$25,001 – 50,000 valuation = \$2 fee	not less than one dollar,	not less than one dollar,
\$50,001 – 75,000 valuation = \$3 fee	with appropriate fractions	with appropriate fraction
\$75,001 – 100,000 valuation = \$4 fee	thereof, as shown to the	thereof, as shown to the
Every \$25,000 or fraction thereof above \$100,000 Add \$1	left.	left.
Education Fee	\$2 per permit	\$2 per perm
	0.0005 of construction	0.0005 of construction
General Plan Maintenance	value	valu
	\$15 plus one dollar per	\$15 plus one dollar pe
	plan page for sheets larger	plan page for sheets large
Archive Fee	than 11x17	than 11x1
	Actual Consultant Cost +	Actual Consultant Cost
Certified Assess Specialist Consultation Fee	10% Administrative Fee	10% Administrative Fe
Hourly plan check fee - Planning, Engineering, Wastewater, etc.	\$222.00	\$216.0
	Building Permit fee based	
	on contract valuation. All	U
Suring people and Case	other applicable fees	
Swimming Pools and Spas	арріу	other applicable fees appl
	For contractional accessition of	E
	For contracted positions, fee is actual consultant	For contracted position fee is actual consultar
	cost. For in-house City employee positions, fee is	
	time and a half, two hour	time and a half, two hou
Inspections outside normal business hours	minimum	minimui
Grading Permits	Actual Time and Materials	Actual Time and Materia
	Hourly plan review fees	
	based on rates for all	
	Departments required to	based on rates for a
	review revised permit.	Departments required t
	Additional Building Permit	-
	fees may apply if valuation	_
	is affected by	
Changes to existing permits	modification.	is affected by modification
Inspection Fee. Hourly with a minimum 30 minutes.	\$134.00	\$130.00
Devil discussion and Descente	Double Building Permit	-
Building without Permit	Fee	Fe
See Engineering for other encroachment, plan check, drainage fee, and other applicable fees		
Solar Photovoltaic System		
	\$220 flat fee, plus \$15 per	\$220 flat fee, plus \$15 pe
	kilowatt (kw) above 15 kw.	kilowatt (kw) above 15 kv
	State required SMIP and	
	Building Standards Fee	-
	based on valuation will be	_
Residentia		applied

City of Pacifica		
Fees & Charges Master Schedule		
PLANNING	raopteu	
	\$387 flat fee up to 50 kw,	
	plus \$7 per kw between	plus \$7 per kw betweer 51-250 kw and plus \$5 pe
	kw above 250kw. State	
	required SMIP and	
	Building Standards Fee	-
	based on valuation will be	
Commercia		
Strong-Motion Instrumentation Program (SMIP) Fees pursuant to California	applica.	applied
Codes, Public Resources Code Section 2700-2709.1		
SMIP (All other structures)	0.00028 times valuation	0.00028 times valuation
SMIP (Residential up to three stories)	0.00013 times valuation	
Electrical Permit Fees		
Private Swimming Pools	\$74.00	
Nonresidential Appliances; cost for each	\$7.00	
Temporary Power Service; cost for each	\$37.00	
(N) Residential Bldg.; cost per square foot	\$0.11	
Electrical Services (<=200 AMP); cost for each	\$47.00	
Electrical Services (<200 to 1000 AMP); cost for each	\$95.00	
Electrical Services (<1000 AMP); cost for each	\$192.00	
Residential Appliances; cost for each	\$7.00	
(N) Multi-Family Bldg.; cost per square foot Signs, Outline Lighting and Marquees; cost for each	\$0.10 \$27.00	-
Misc. Apparatus, Conduits and Conductors; cost for each	\$27.00	
Light Fixtures (First 20 fixtures); cost for each	\$29.00	
Light Fixtures (Additional fixtures); cost for each	\$1.00	
Power Apparatus (Up to and including 1)	\$1.00	
Power Apparatus (Over 1 and not over 10)	\$19.00	
Power Apparatus (Over 10 and not over 50)	\$38.00	
Power Apparatus (Over 50 and not over 100)	\$77.00	
Power Apparatus (Over 100)	\$115.00	
Receptacles, Switch & Light Outlets (First 20 fixtures); cost for each	\$1.00	
Receptacles, Switch & Light Outlets (Additional fixtures)	\$1.00	\$1.00
Electrical Permit Issuance; cost for each	\$38.00	\$37.00
Electrical Permit Issuance (Special Cases)	\$14.00	\$13.00
Mechanical Permit Fees		
Furnace (<=100k BTU)	\$26.00	
Furnace (>100k to 500k BTU)	\$32.00	
Appliance Vents	\$13.00	
Boilers, Compressors, and Absorption Systems (<=3hp or 100k BTU)	\$24.00	
Boilers, Compressors, and Absorption Systems (<=15hp or 500k BTU)	\$45.00	
Boilers, Compressors, and Absorption Systems (<=30hp or 1000k BTU)	\$62.00	
Boilers, Compressors, and Absorption Systems (<=50hp or 1750k BTU)	\$90.00	
Boilers, Compressors, and Absorption Systems (>=50hp or 17500k BTU)	\$90.00	
Hood	\$19.00	
Air Handlers (<=10k CFM)	\$19.00	
Air Handlers (>10k CFM)	\$31.00	
Evaporative Cooler Vent Fan (Single Duct)	\$19.00 \$13.00	

City of Pacifica Fees & Charges Master Schedule		
ee Description	Adopted	Previously Adopted
	<u> </u>	<u></u>
Vent System	\$19.00	
Incinerators (Residential)	\$19.00	· · · ·
Incinerators (Comm)	\$19.00	•
Miscellaneous Mechanical	\$19.00	· · ·
Mechanical Permit Issuance	\$38.00	
Mechanical Permit Issuance (Special Cases)	\$14.00	\$13.0
Plumbing Permit Fees		
Fixtures & Vents;	\$13.00	· · ·
Fixtures & Vents (Repair/Alteration)	\$13.00	
Cesspool	\$17.00	· · · · ·
Sewage Disposal System	\$66.00	•
Grease Interceptors	\$11.00	\$11.0
Rainwater systems	\$17.00	\$17.0
Water Piping	\$17.00	\$17.0
Water heater	\$17.00	\$17.0
Public Spa	\$100.00	\$98.0
Gas Piping	\$9.00	\$9.0
Public Pool	\$152.00	\$148.0
Private Pool	\$100.00	\$98.0
Private Spa	\$100.00	\$98.0
Sewer	\$26.00	\$26.0
Backflow	\$17.00	\$17.0
Backflow device over 2"	\$17.00	\$17.0
Miscellaneous Plumbing	\$17.00	\$17.0
Plumbing Permit Issuance; cost for issuing each permit.	\$38.00	
Plumbing Permit Issuance (Special Cases). For issuing each supplemental	· · · ·	· · ·
permit for which the original permit has not expired, been cancelled or		
finalized.	\$14.00	\$13.0
New Construction Development Impact Fees (calculated by Public Works, Engineering Division)		
In-Lieu Park Dedication Fee (PMC 10-1.803 and 8-19.02)		
Contact Engineering Division for fee calculation		
Oceana/Manor/Palmetto Mitigation Fee (PMC8-18.04)		
Contact Engineering Division for fee calculation		
See Engineering Section for other encroachment, plan check, drainage fee, and other applicable fees		
Capital Improvement Fee	As required by Pacifica Municipal Code Title 7,	As required by Pacific Municipal Code Title 7
	See Wastewater	See Wastewate
Sewer Connection, Inspection, and Plan Check Fees	Treatment Plant Section of	
Code Enforcement		
Administrative Citations (PMC1-6.06)		
First Violation	\$100.00	\$100.0
Second Violation		
Third Violation		
Misdemeanor Citation	\$1,000.00	

City of Pacifica Fees & Charges Master Schedule		
Fee Description	Adopted	Previously Adopted
PLANNING		
Late Fees - Failure to pay a civil fine within 10 calendar days of citation issuance, or within 10 calendar days following decision on an appeal to uphold		
the citation when a hardship waiver has been granted for the appeal hearing		50% of fine, plus full fine
shall result in the following late charge.	amount	amount
	Actual abatement cost -	Actual abatement cost -
	100% to property owner	100% to property owner
	plus 10% administrative	plus 10% administrative
Public Nuisance Abatement Assessment	fee	fee

City of Pacifica Fees & Charges Master Schedule		
ee Description	Adopted	Previously Adopted
OLICE		
False Alarms		
First Response	No Charge	No Charg
Second through fifth responses	\$143.00	\$139.0
Six or more responses	\$222.00	\$216.0
False Alarms without permit		
First Response	No Charge	No Charg
Second through fifth responses	\$222.00	\$216.
Six or more responses	\$222.00	\$216.
Audio/Video Request		
Audio/Video Request	\$90.00	
Audio/Video Request with Redaction Required	\$168/hr	
Arcade Permit	<i>+</i>	
Annual Renewal Fee	\$57.00	\$55.
Application Fee	\$33.00	\$32.
Block Party Permits	\$58.00	\$56.
	Ç.00	, JOG.
Masseur/Masseuse		
New -Non State Certified (Non-Practicioner)	\$378.00	\$367.
Non-State Certified Live Scan (Plus DOJ & FBI Fee)	\$30.00	\$30.
New - State Certified (Owner-Practicioner)	\$58.00	\$56.
Renewal	\$29.00	\$28.
Amendment to City Registration Certificate	\$29.00	\$28.
Administrative Fee for Firearms (Per Penal Code 12021.3JI)		
For release to owner	\$384.00	\$384.
Taxi Cab Operation Permit / Background Investigation	¢147.00	¢140
Taxi Cab Permit Live Scan (Plus DOJ & FBI Fee)	\$147.00	\$143.
	\$30.00	\$30.
Vehicle Inspection	\$113.00	\$110.
General	N. Chause	
Case Reports (Per Public Records Act)	No Charge	No Char
Good conduct letter for Visa (record review)	\$61.00	\$59.
Bingo Permit: New	\$33.00	\$32.
Bingo Permit: Annual Renewal Fee	\$33.00	\$32.
Second Hand Dealers	\$148.00	\$144. \$218.
Tow Service Contract	\$224.00	
Tow Driver Live Scan (Plus DOJ & FBI Fee)	\$30.00	\$30.
Alarm Permit	\$94.00	\$91.
Alarm Permit Renewal	\$49.00	\$48.
Subpoena Deuces Tecum for Records (1563(b)(6) CA Evidence Code	\$15.00	\$15.
Application for Concealed Weapon (To be paid to licensing agency)	\$100.00	\$100.
Application for Concealed Weapon: Renewal Fee (To be paid to licensing agency)	\$29.00	\$28.
Fortune Telling	\$66.00	\$28. \$64.
-		\$64. \$244.
Private Property abatement	\$251.00	
Vehicle Release Administrative Costs (all but victims)	\$152.00	\$148.
Franchise Tow Fee	\$50.00	\$50.
General Research Storage of Property (Per Civil Code 2080.1(b)	\$89.00/Per Hour	\$89.00/Per Ho
Storage of Property (Per Civil Code 2080 1/b)	1.00/Per Day	1.00/Per Da

City of Pacifica Fees & Charges Master Schedule		
ee Description	Adopted	Previously Adopted
POLICE		
Ink Roll Fingerprinting	\$30.00	\$30.0
Live Scan Fingerprinting	\$30.00	\$30.0
	Based on Current County	Based on Current Count
San Mateo County Booking Fee	Fee	Fe
DUI with Incident	Cost of hours and car	Cost of hours and ca
Tape Transaction Cost of Outside Service	Cost of Outside Service	Cost of Outside Servic
Dance Permit	\$56.00	\$54.0
Repossession Fee (Per G.C. 26751)	\$15.00	\$15.0
Municipal Code Violations		
4-10.118(a)(5) Parked in Unmarked Parking	\$43.00	\$43.0
4-10.304(a) Parking w/o Valid Permit	\$43.00	\$43.0
4-10.304(a) Parking w/o Valid Permit (Pacifica State Beach)	\$50.00	\$50.0
4-7.1101(a) Parked in Posted No Parking Zone	\$43.00	\$43.0
4-7.1102(a) Making Repairs on Roadway	\$43.00	\$43.0
4-7.1104(b) Parking Where Prohibited	\$43.00	\$43.0
4-7.1106(b) No Parking on Narrow Street-Where Posted	\$43.00	\$43.0
4-7.1108(b) Parking in Violation of Temporary No parking Sign	\$43.00	\$43.0
4-7.1109(a) Parked the Wrong Way on One-Way Street	\$43.00	\$43.0
4-7.1109(b) Parked the Wrong Way on Divided Highway	\$43.00	\$43.0
4-7.1110(b) Improper Angle-Marked Angle Parking (Not within Marks)	\$43.00	\$43.0
4-7.1111 Failed to Curb Wheel – 3% Grade	\$43.00	\$43.0
4-7.1112 Trailer Parked over 12 Hours	\$78.00	\$78.0
4-7.1113(a) Selling from Vehicle without Permit	\$43.00	\$43.0
4-7.1114(b) Occupied Motorhome on Public Property	\$53.00	\$53.0
4-7.1201 Parked in Excess of Posted Limit	\$43.00	\$43.0
4-7.1203(2) Restricted parking (Council Chambers)	\$43.00	\$43.0
4-7.1204(c) Unlawful Parking of Oversized Vehicle	\$78.00	
4-7.1302(b) Red Curb	\$43.00	\$43.0
4-7.1306(d) No Stopping/Standing/Parking in Bus Zone	\$43.00	\$43.0
4-7.1403 Operate vehicle on Fassler/Sharp Park Rd. with Weight over 14,000 GVWR	ć 40.00	\$43.0
	\$43.00	\$43.0
4-7.1404 Parking Commercial Vehicle in Commercial Area (0200-0600) 10,000 GVWR	\$78.00	\$78.0
5-1.13 Abandon Vehicle	\$203.00	\$203.0
5-2.03(a) Vehicle Parked over 72 Hours	\$203.00	\$203.0
5-13.03 Operate Vehicle - Private Property without written Permission	\$53.00	\$53.0
5-18.03 Operate/Park/Stand Vehicle Off Road (Beach Area)	\$53.00	\$53.0
9-4.2808(a) Parking on Residential Property (other than driveway)	\$43.00	\$43.0
9-4.2809(a) Parking Commercial in Residential Area Anytime (10,000 GVWR)	\$78.00	\$78.0
9-4.2809(b) No Parking in Vacant Lot	\$43.00	\$43.0
9-4.2809(e) Parking on Commercial Property. Not in Conjunction with Business	\$78.00	\$78.0
9-4.2809(e) Parking on Commercial Property. Not in Conjunction with Business 9-4.2801(a) Repairing Vehicle on Vacant Lot	\$43.00	\$78.0
Administrative Violations	J.UO	43.0
4.3.202(a) Sale, Use, or Discharge of dangerous Fireworks	\$1,000.00	\$1,000.0
4-3.202(b) Possession of 25 pounds or less of dangerous fireworks*	\$1,000.00	\$1,000.0
4-3.203(a) Discharge of "safe and sane" fireworks during prohibited hours	\$200.00	\$200.0
Second Offense	\$400.00	\$400.0
Third Offense	\$1,000.00	\$1,000.0
4-3.203(b) Discharge of "safe and sane" fireworks at prohibited location	\$200.00	\$200.0

City of Pacifica Fees & Charges Master Schedule		
ee Description OLICE	Adopted	Previously Adopted
	¢ 400.00	¢ 400.0
Second Offense Third Offense	\$400.00 \$1,000.00	\$400.0 \$1,000.0
4-3.203(c) Prohibited discharge of "safe and sane" by minors (under 18 years	\$1,000.00	\$1,000.0
4-5.205(c) Prohibited discharge of sale and sale by finitors (under 16 years of age)	\$200.00	\$200.0
Second Offense	\$200.00	\$200.0
Third Offense	\$400.00	\$400.0
4.3204(a) Sale of "safe and sane" fireworks without a valid permit	\$1,000.00	\$1,000.0
4.5204(a) sale of sale and sale inteworks without a valid permit	\$200.00	\$200.0
Third Offense		\$400.0
4-3.204(b) Sale of "safe and sane" fireworks outside of approved stand	\$1,000.00 \$200.00	\$1,000.0
4-3.204(b) Sale of sale and sale inteworks outside of approved stand Second Offense		
	\$400.00	\$400.0
Third Offense	\$1,000.00	\$1,000.0
4-3.204(c) Sales of "safe and safe" fireworks duirng prohibited hours	\$200.00	\$200.0
Second Offense	\$400.00	\$400.0
Third Offense	\$1,000.00	\$1,000.0
4-3.204(d) Sales of "safe and sane" fireworks to minors	\$200.00	\$200.0
Second Offense	\$400.00	\$400.0
Third Offense	\$1,000.00	\$1,000.0
4-3.209 (a) Adult responsible for minor strictly liable for dangerous fireworks		
violation	\$1,000.00	\$1,000.0
4-3.209(a) Adult responsible for minor strictly liable for "safe and sane"		
fireworks violation	\$200.00	\$200.0
Second Offense	\$400.00	\$400.0
Third Offense	\$1,000.00	\$1,000.0
4-3.209(b) Social Host strictly liable for dangerous fireworks violation	\$1,000.00	\$1,000.0
*In addition to the fine, the citee shall be assessed and shall be liable for the		
payment of the actual costs associated with the collection, transportation, and		
disposal of any seized fireworks.		
5-28.04(b) Social Host-allow minor to be in possession, consume or served		
alcohol, alcoholic beverage, cannabis, or controlled substance at any		
gathering.**	\$1,000.00	\$1,000.
5-28.05 Allow a loud or unruly gathering after a first response warning has	<u>.</u>	4
been issued**	\$500.00	\$500.0
Second Offense**	\$750.00	\$750.0
Third Offense**	\$1,000.00	\$1,000.0

City of Pacifica Fees & Charges Master Schedule		
Fee Description	Adopted	Previously Adopted
POLICE **In addition to the fine, the citee and any other responsible person may also be assessed and shall be jointly and severally liable for the payment of the actual costs associated with the response by the Pacifica Police Department and/or any other emergency response provider associated with the loud or unruly gathering, in accordance with Pacifica Municipal Code 5-28.07 and 5-28.08. Cannabis Public Safety License Fee - Phase 1 (Plus Background Fee)		\$425.00
Cannabis Public Safety License Fee - Phase 1 (Pids Background Fee)	\$750.00	
Cannabis Operation - Employee Background : Live Scan (Plus DOJ & FBI Fee) Cannabis Operation- Owner/Operator Background: Live Scan (Plus DOJ & FBI Fee) and Consultant Background Fee (Payable to City Consultant)	\$330.00	
Cannabis Public Safety License Fee - Yearly License Renewal	\$22,059.00	\$22,059.0

City of Pacifica Fees & Charges Master Schedule		
e Description	Adopted	Previously Adopte
RE		
Operational Permits		
Annual Fire Code Permits (Each)	\$242.00	\$23
Permitted activities less than 90-days. Hourly charge. Temporary Permit Required. Per Hour - 1 hour minimum	\$171.00	\$16
Plan Review New Construction and/or Tenant Improvements		
Base rate- all occupancies. New Construction, major changes, additions, or as- builts Initial fee includes first hour, hourly charge thereafter.	\$285.00	\$27
Plan Check Re-Submittals, minor changes, additions, or as-builts for approved plans ; initial fee includes first hour; hourly charge thereafter.	\$171.00	\$16
Misc. items w/o sq. footage- e.g. Install hazardous material, storage tank, HVAC		
smoke detection, partition wall, etc. hourly charge.	\$171.00	\$16
Additional Plan review beyond the first hour.; per hour	\$171.00	\$16
Subdivision map review; per hour fee.	\$182.00	\$17
Construction Permits	\$0.00	ç
Underground	\$0.00	ç
Alteration/repair of existing underground pipe system. Includes hydro/flush, rough and final each - Flat Rate	\$418.00	\$40
Commercial underground pipe system installations. Includes hydro/flush, rough and final each - Flat Rate	\$591.00	\$57
Fire Suppression Systems	\$0.00	
Fire Sprinklers and standpipes	\$0.00	
New commercial & residential sprinkler installations. Includes hyrdro/flush, rough and final inspections. \$.15 per square foot - Minimum	\$515.00	\$50
New manufactured home sprinkler systems. Includes hyrdro/flush, rough and final inspections each - Flat Rate	\$549.00	\$53
Standpipe system installation, includes hydro/flush, rough and final inspections each - FlatRate	\$719.00	\$69
Tenant improvements. 9 or less sprinkler heads Unlimited head change-outs each – Flat Rate	\$162.00	\$15
Tenant Improvements- installation/alteration of 10 or more heads. (Head change outs are not included in count). \$.15 per square foot - Minimum	\$296.00	\$28
Other Fire Protection Systems, New & Upgraded installations (Hood and Duct, FM 200, Fixed Extinguisher, Pre-engineered) each - Flat Rate Fire Alarms	\$847.00	\$82
Existing Fire Alarm Panel Upgrades. includes rough and final inspections. \$.15 per square foot - Minimum	\$296.00	<u>\$</u> \$28
Installation of additional devices on existing system, includes rough and final inspections - Minimum	\$465.00	\$45
New installations. , includes rough and final inspections. \$.15 per square foot - Minimum	\$549.00	\$53
New installations Other Fire Protection Systems, includes rough and final inspections. \$.15 per square foot - Minimum	\$515.00	\$5(
Fire alarms- repair or exchange devices and radio transmitters - Per Device Requested Services	\$162.00	\$15
All Other Reports. Cost per report.	\$44.00	\$4

City of Pacifica Fees & Charges Master Schedule		
ee Description	Adopted	Previously Adopted
IRE	670.00	67C
Digital Photographs- CD, plus 1 for CD cost	\$78.00	\$76.
Digital Photographs- Print. Plus \$1.40 per photo cost.	\$84.00 \$707.00	\$82.
Fire Code Variance Application - per request and none-refundable. Fire incident reports (per report charge)	\$707.00	\$687. \$43.
Non-Subpoenaed Fire Investigation Reports (per report)	\$44.00	\$43. \$43.
Pre-Inspection I Consultation for daycare facilities, construction projects, etc. Initial		
Pre-Inspection of care facilities with 25 or fewer occupants. (Flat Fee)	\$144.00 \$144.00	\$140. \$140.
Pre-Inspection of care facilities with 26 or more occupants. (Flat Fee)	\$144.00	\$140. \$264.
Processed Photographs, plus cost of developing	\$272.00	\$204. \$85.
	387.00	
Site Inspections		\$0. \$0.
		ŞU.
Additional inspections beyond the first, Inspection for which no fee is indicated.	\$162.00	\$157.
Installation of hazardous materials storage tank	\$102.00	\$209.
Removal of hazardous material storage tank. Per tank charge. Temporary permit	\$215.00	\$209.
required.	\$162.00	\$157.
Replacement of hazardous material storage tank piping, dispensers. Per tank charge. If piping work is done as part of tank installation, there is no charge.	\$215.00	\$209.
Inspection Outside Normal Business Hours (Per hour, OT rate)	O.T. Rate	O.T. Ra
Penalties		
Unpermitted construction work Fee plus 2 times fee		
False Alarms- 1st Response	\$0.00	\$0.
False Alarms- 2nd Response	\$342.00	\$332.
False Alarms- 3rd Response	\$435.00	\$423
False Alarms- 4th+ Response	\$622.00	\$604.
Annual Fire Safety Inspection & Re-inspections	4	4.4-
A 1 -4 Assembly Occupancies	\$190.00	\$185.
B Business Office Occupancies	\$109.00	\$106
E Educational Occupancies	\$190.00	\$185
F Factory Occupancies	\$190.00	\$185
H Hazard Occupancies	\$190.00	\$185.
I Institutional (Nursing Homes) Occupancies	\$190.00	\$185.
M Mercantile Occupancies	\$143.00	\$139.
M Mercantile Occupancies (Motor Fuel Sales)	\$157.00	\$153.
R-1 Occupancies Hotels	\$190.00	\$185.
R-2 Residential 3 to 20 units	\$97.00	\$94.
R-2 Residential 21 - 40 Units	\$116.00	\$113.
R-2 Residential41- 70 Units	\$143.00	\$139.
R-2 Residential 71- 90 Units	\$172.00	\$167.
R-2 Residential 91 - 120 Units	\$224.00	\$218.
R-2 Residential Over 120 units	\$282.00	\$274
R-3 Residential Care less than 24 hours	\$157.00	\$153.
R-3.1 Licensed Residential Care 24 hour 6 or less	\$190.00	\$185.
R-4 Residential care 6 or more	\$190.00	\$185.
S Storage Facilities	\$157.00	\$153.
U Utility Structures	\$157.00	\$153

City of Pacifica		
Fees & Charges Master Scheo	lule	
ee Description	Adopted	Previously Adopted
VASTEWATER TREATMENT PLANT		
DEVELOPMENT CONNECTION FEES (Account No. 34.900000.46751.0000.000)		
Connection Fees (Sec. 6-11.102)		
	(Estimated: Number of	(Estimated: Number o
	Units x \$1,378) Fee shall be	
	increased based on CCI as of	
	July 1st as required by	
		by Pacifica Municipal Code
Residential Units: (Single, Town, Condo)	PMC 6-11.102	PMC 6-11.102
	11/10/2	1 1010 11:102
	(Estimated: Number of	(Estimated: Number o
	,	Units x \$1024) Fee shall be
	increased based on CCI as of	
	July 1st as required by	
	Pacifica Municipal Code	
Multi-Family Dwellings:	PMC6-11.102	PMC6-11.102
	(Estimated: Number of	(Estimated: Number o
	Fixture Units/12 x	Fixture Units/12 x
	\$1,388)Fee shall be	\$1,350)Fee shall be
	increased based on CCI as of	increased based on CCI as
	July 1st as required by	of July 1st as required by
	Pacifica Municipal Code	Pacifica Municipal Code
Commercial Units:	PMC6-11.102	PMC6-11.102
Inflow/Infiltration Fees (Sec. 6-11.104)		
		[Estimated: (Number o
	[Estimated: (Number of	
	Units x \$760) or (Number of	
	Acres x \$1,619) - Whichever	
	is Higher] Fee shall be	shall be increased based
	increased based on CCI as of	on CCI as of July 1st as
	July 1st as required by	required by Pacifica
	Pacifica Municipal Code	
Residential Units: (Single, Town, Condo, Multi-Family)	PMC6-11.104	11.104
		[Estimated:(Number o
		Fixture Units/12 x \$740) o
	Fixture Units/12 x \$760) or	(Number of Acres x
	(Number of Acres x \$1,619)	
	Whichever is Higher]Fee	• •
	shall be increased based on	
	CCI as of July 1st as required	
	by Pacifica Municipal Code	Pacifica Municipal Code
Commercial Units:	PMC6-11.104	PMC6-11.104
Trunk Line Fees (Sec. 6-11.103)		

City of Pacifica Fees & Charges Master Schedule										
Fee Description	Adopted	Previously Adopted								
WASTEWATER TREATMENT PLANT		F =								
		[Estimated: (Number o								
		Units x \$1014) or (Numbe								
	Units x \$1042) or (Number	of Acres x \$2,025) Whichever is Higher]Fee								
	of Acres x \$2,081) - Whichever is Higher]Fee									
	shall be increased based on	on CCI as of July 1st as								
	CCI as of July 1st as required	required by Pacifica								
	by Pacifica Municipal Code	Municipal Code PMC 6								
Residential Units: (Single, Town, Condo, Multi-Family)	PMC6-11.103	11.103								
	FINIC 0-11.105	11.103								
		[Estimated: (Number o								
	[Estimated: (Number of									
	Fixture Units/12 x \$1042) or	or (Number of Acres >								
	(Number of Acres x \$2,081)	\$2,025) - Whichever is								
	Whichever is Higher]Fee	Higher]Fee shall be								
	shall be increased based on	increased based on CCI as								
	CCI as of July 1st as required	of July 1st as required by								
	by Pacifica Municipal Code	Pacifica Municipal Code								
Commercial Units:	PMC6-11.103	PMC6-11.103								
	(Estimated: Number of Taps	(Estimated: Number o								
	x \$450) Fee shall be increased based on CCI as of	Taps x \$438) Fee shall be increased based on CCI as								
	July 1st as required by	of July 1st as required by								
	Pacifica Municipal Code	Pacifica Municipal Code								
	PMC 6-11.301	PMC6-11.301								
	Estimated: Number of	Estimated: Number o								
	Hours x \$215 Fee shall be	Hours x \$209 Fee shall be								
	increased based on CCI as of									
Inspection and Plan Review Fee	July 1st.	of July 1st								
SEWER SERVICE CHARGES (Account No. 18.940000.46755.0000.000)										
Annual Sewer Service Charges (Sec. 6-6.401 to 6-6.407)										
	Actual Annual Water	Actual Annual Wate								
	Consumption (March 2019-									
	February 2020) x 90% x									
	17.58293. Minimum of									
Residential Units: (Single, Town, Condo, Multi-Family)	\$843.98									
		Actual Annual Wate								
	Actual Annual Water									
	Consumption (March 2019- February 2020) x 17.58293 x	2018-February 2019)x								
Commercial Units:	strength factor.	16.43264 x strength factor								
	strengtmactor.									
Commercial Strength Factors:										
Commercial Strength Factors: Car Washes = 0.90 Cleaners = 1.20 Laundromats = 0.75										
Car Washes = 0.90 Cleaners = 1.20 Laundromats = 0.75										
-										

City of Pacifica Fees & Charges Master Schedule											
Fee Description	Adopted	Previously Adopted									
PARKS, BEACHES & RECREATION											

COVID-19 Fee Adjustment - In order to accommodate increases in operation expenses because of COVID-19 requirements, such as cleaning, health and safety requirements and additional staffing, which increase the costs of the programs, some fees may be adjusted so that revenues fund program costs.

Special Classes						
General recreation class fees will be adjusted as required to insure that						
program revenues fund 100% of total program costs. The non-resident fee is						
\$5.00 more than the resident fee. All registration transactions have a \$7.00	Please contact 738-7381	Please contact 738-73				
administrative fee. Senior Discount: 10% at age 60.	for more information	for more information				
Recreational Facilities Rental other than the Pacifica Community Center						
The following rental charges shall apply for the use of recreational buildings or						
portions thereof. Rates are per hour and shall not be prorated for part of an						
hour. If additional City personnel are needed to assist with rental, the						
additional amount will be actual cost of salary, plus administrative charges.						
additional amount will be actual cost of salary, plus administrative charges.						
Community Picnic Areas						
Frontierland Park – Small Group Picnic Area	\$75.00	\$75.00				
Frontierland Park – Large Group Picnic Area	\$225.00	\$225.00				
Fairmont/Oddstad Park	\$100.00	\$100.00				
4th of July - info/craft booth	\$50.00	\$50.00				
4th of July - food booth	\$65.00	\$65.00				
Aquatic Classes						
Evening - 8 lessons/30 min. per lesson:						
Semi-Private	\$125.00	\$125.00				
Private	\$190.00	\$190.00				
Little Bobbers and Tiny Tots	\$72.00	\$72.00				
Preschool Levels I, II, III	\$80.00	\$80.00				
Learn to Swim Levels I - III	\$80.00	\$80.00				
Learn to Swim Levels IV - VI	\$80.00	\$80.00				
Dautima (summar anh)						
Daytime - (summer only): Semi-Private	\$78.00	\$78.00				
Private	\$119.00	\$119.00				
Little Bobbers and Tiny Tots	\$45.00	\$45.00				
Preschool Levels I. II. III	\$50.00	\$50.00				
Learn to Swim Levels I - VI	\$50.00	\$50.00				
	\$30.00	\$30.00				
Oceana Pool Rental						
Swim meets	\$175.00/hour	\$175.00/hour				
PSL swim team (home team)	\$90.00/hour	\$90.00/hour				
Pool Party Program	\$175.00/hour	\$175.00/hour				
Swim Team Swim Team:	\$75/mo	\$75/mo				
300000000000000000000000000000000000000						

City of Pacifica		
Fees & Charges Master Sched	ule	
ee Description	Adopted	Previously Adopted
ARKS, BEACHES & RECREATION		
Recreation Swim	ÁF 00	Á5.00
Youth (17 and younger)		\$5.00
Adults (18 to 59)		\$6.00
Senior Citizens (60 & over)		\$5.00
All Access Pass: Adults	\$72/mo, \$206/qrt., or \$792/yr.	\$72/mo, \$206/qrt., o \$792/yr.
All Access Pass: Seniors 60+	\$65/mo, \$185/qtr., or \$713/yr.	\$65/mo, \$185/qtr., o \$713/yr.
Swim Pass (20 swims) - Adults	\$99.00	\$99.00
Swim Pass (20 swims) - Addits	\$95.00	\$95.00
		900.00
Swim Pass (10 swims) - Adults	\$54.00	\$54.00
Swim Pass (10 swims) - Adults Swim Pass (10 swims) - Children/Senior Citizens		\$45.00
Water Polo Drop In	\$6.00	\$6.00
	¥ 0.00	<i></i>
Recreation Playground Program		
Momborship Eoo: Sontombor thru luno	\$275.00	\$275.00
Membership Fee: September thru June		
Membership Fee: July/August	\$275.00	\$275.00
J-Teen Center		
Membership Fee: September-May	\$275.00	\$275.00
NEW -Membership Fee: January-May		\$200.00
LITE (Leadership in Training Education)	\$75.00	\$75.00
LITE Fieldtrip fees for additional weeks	25.00/week	25.00/week
		,
Special Interest Classes		
For special interest classes where no fee has been charged because instructor		
volunteers his/her time, a \$5.00 per student fee will be assessed to cover	Please contact 738-7381	Please contact 738-738
program administration costs.	for more information	for more information
Senior Programs		
Annual membership (includes monthly newsletter and additional costs for		
special events)	\$25.00	\$25.00
special eventsy	\$25.00	\$25.00
Child Care Services		
Child care registration fees:		
One-time, non-refundable fee per child at the time of entry into program.	\$75/child	\$75/child
Annual registration per child for summer program slot.	\$25.00/yr per child	\$25.00/yr per child
Annual registration, non-refundable fee per child at the time of entry into		
program (state preschool).	\$10/yr per child	\$10/yr per child
Registration for summer program slot.	\$25.00/yr per child	\$25.00/yr per child
Late Payment per month for payment after 10th operating day.	\$25.00	\$25.00
Registration to discontinue slot in summer	\$0.00	\$0.00
Late Pick-up: for pick-up after 6:01 p.m. or other designated closing time.	\$2.00 per minute	\$2.00 per minute
Preschool Monthly Rates Per Child:		
Flat rate. (includes field trips.) 7a.m6 p.m.	\$970/mo	\$970/mo

City of Pacifica					
Fees & Charges Master Scheo					
ee Description	Adopted	Previously Adopted			
ARKS, BEACHES & RECREATION					
State Preschool ½ day (Fairmont Park & Sunset Ridge School)	\$640/mo	\$640/mo			
Kindergarten/School-age School Year (September-June) Monthly Rates - Per					
Annex Program: Before school and includes additional time during breaks and					
June after school ends.		\$285/mo			
Annex Program: Before and/or after school-School age. Includes school breaks		65.C5.(
and last two weeks in June. State Sponsored Child Care Program: Before and/or after school, School-age.	\$565/mo \$655/mo	\$565/mo \$655/mo			
	טווועכטק	30337110			
Daily rate: drop in - school year; non-school days, 24-hours notice for space					
availability; additional charge for field trips and special events; both					
Kindergarten and School age.					
Kindergarten/School-age Summer Rates (July-August) Monthly Rates per					
Annex Summer Program: Flat rate per month for families who are currently					
enrolled in the year-round program, includes field trips.	\$585/mo	\$585/mo			
Annex Summer Program: 4 week Summer School / Thinkbridge 1/2 day					
program.	\$415/mo	\$415/mo			
State Sponsored Child Care Summer Program: Flat rate per month for families		+ /			
includes field trips.	\$800/mo	\$800/mo			
Drop-in: per blocks of 10 days: 24 hour advance notice for space available or					
each day used; field trips & special events are extra.	\$400	\$400			
	Ş400	Ş400			
Field trip charge per child, per event, drop-ins.	\$15.00	\$15.00			
Beach Parking					
Annual Beach Parking Pass	\$72.00	\$72.00			
Daily Parking					
0 - 4 hours	\$ 7.00	\$ 7.			
5 - 8 hours	\$ 9.00	\$ 9.			
Pacifica Beach Resource Parking Pass (annual)	\$25	0			
Eligibility - income is 80% or less of the median income level for the United					
States County in which they reside (and for non-United States residents, their					
income is 80% or less of the median income level for California); they are					
receiving Supplemental Security Income (SSI), Social Security Disability					
Insurance (SSDI), Medi-Cal, or aid under the CalWORKS Program; they possess					
an Electronic Benefit Transfer (EBT) card or SFMTA (Low Income) Lifeline Pass;					
or they participate or are eligible to participate in any other lower income					
assistance programs (e.g., free/reduced cost school lunches, YMCA					
membership assistance, Lyft Bay Wheels, Calfresh, PG&E CARE utility discount,					
etc.). Reach Lice (not including surf events): Contact (heach event (small heach					
Beach Use (not including surf events) : Contest/beach event - (small beach events with 50 or fewer participants and spectators). Fees based on city staff					
time required for general review, administrative duties and approval.	\$175/day/event	\$175/day/event			
Surf Events/Skatepark Events - (security/cleaning deposit required)	\$300/day plus cleaning	\$300/day plus cloanin			
Whole skatepark contest		\$300/day plus cleanin deposit of \$251			
	\$150/day plus cleaning	\$150/day plus cleanin			
Half day skatepark	deposit of \$125	deposit of \$125			

City of Pacifica									
Fees & Charges Master Schedule									
ee Description	Adopted	Previously Adopted							
ARKS, BEACHES & RECREATION									
Surf event for local surf clubs, local businesses and non-profit groups.	\$325 per day	\$325 per day							
Sur event for focal sur clabs, focal businesses and non pront groups.	5525 per day	5525 per day							
Out of town and commercial groups per surf contest/event with. Maximum participants are 150. An event with vendors, demonstrations, major sponsors, expo-like environment, fees based on city staff time required for general review, administrative duties and approval, as well as impact on public works department and police department.	\$650 per day (Additional fees MAY be determined based on impact on the area and staff FOR ALL EVENTS.)	\$650 per day (Additiona fees MAY be determined based on impact on the area and staff FOR ALL EVENTS.)							
Curf Course									
Surf Camps									
Small Camp (maximum 12 students) & Large Camp (maximum 25 students) for a facility use permit per year, covers all camps in a calendar year. Camp operators must have a Pacifica business license, insurance and adhere to Parks, Beaches and Recreation surf camp requirements. Rates change each January. January 2019									
Small Camp	\$1,040.00	\$1,040.00							
Large Camp	\$1,260.00	\$1,260.00							
January 2020	J1,200.00	\$1,200.00							
Small Camp	\$1,060.00	\$1,060.00							
Large Camp	\$1,280.00	\$1,280.00							
January 2021	91,200.00	\$1,200.00							
Small Camp	\$1,080.00	\$1,080.00							
Large Camp	\$1,300.00	\$1,300.00							
Film/Photo Shoots									
Student/amateur rate/non-profit; Students must show current student ID and									
non-profits must submit non-profit statusletter.	\$100 per day	\$100 per day							
Commercial filming (less than 3 support vehicles)		\$600 per day							
Major commercial filming. (Additional fees may be determined based on		4444							
vehicles/additional staff time/impact on area.)	\$900 per day	\$900 per day							
Weddings/Ceremonies on Beaches, Pier or in Parks									
99 or fewer participants	\$250 per day	\$250 per day							
100 or more participants (maximum 150)	\$350 per day	\$350 per day							
	· · · · · ·								
Recreation Trail Use	\$150.00 per day/event	\$150.00 per day/event							
Community Center Rentals - Weekdays (per hour)									
Desifies Community Conton Dontol									
Pacifica Community Center Rental									
All rates are hourly. Warming Kitchen and additional rooms may be added for an additional fee. Weekend rates begin Friday after 1:30pm through Sunday.	Please contact 738-7381 for more information	Please contact 738-7381 for more information							
Resident - Weekdays									
Auditorium	\$60.00	\$60.00							
Dance Studio	\$45.00	\$45.00							
Card Room	\$40.00	\$40.00							
Portola Room	\$40.00	\$40.00							
Craft Room	\$35.00	\$35.00							
Ceramics Room	\$20.00	\$20.00							

City of Pacifica Fees & Charges Master Schedule									
ee Description	Adopted	Previously Adopted							
ARKS, BEACHES & RECREATION									
Game Room	\$20.00	\$20.00							
Art Gallery	\$20.00	\$20.00							
Meeting Room	\$20.00	\$20.00							
Non-Resident - Weekdays									
Auditorium	\$100.00	\$100.00							
Dance Studio	\$60.00	\$60.00							
Card Room	\$45.00	\$45.00							
Portola Room	\$45.00	\$45.00							
Craft Room	\$40.00	\$40.00							
Ceramics Room	\$25.00	\$25.00							
Game Room	\$25.00	\$25.00							
Art Gallery	\$25.00	\$25.00							
Meeting Room	\$25.00	\$25.00							
Non-Profit - Weekdays									
Auditorium	\$35.00	\$35.00							
Dance Studio	\$25.00	\$25.00							
Card Room	\$20.00	\$20.00							
Portola Room	\$20.00	\$20.00							
Craft Room	\$15.00	\$15.00							
Ceramics Room	15.00	15.00							
Game Room	\$15.00	\$15.00							
Art Gallery	\$15.00	\$15.00							
Meeting Room	\$15.00	\$15.00							
Commercial - Weekdays - provided no items are sold									
Auditorium	\$125.00	\$125.00							
Dance Studio	\$85.00	\$85.00							
Card Room	\$50.00	\$50.00							
Portola Room	\$50.00	\$50.00							
Craft Room	\$45.00	\$45.00							
Ceramics Room	\$30.00	\$30.00							
Game Room	\$30.00	\$30.00							
Art Gallery	\$30.00	\$30.00							
Meeting Room	\$30.00	\$30.00							
Community Center Rentals - Weekends (per hour)									
Resident - Weekends									
Entire Building	\$210.00	\$210.00							
Auditorium	\$100.00	\$100.00							
Dance Studio	\$80.00	\$80.00							
Card Room	\$75.00	\$75.00							
Portola Room	\$75.00	\$75.00							
Craft Room	\$65.00	\$65.00							
Ceramics Room	\$50.00	\$50.00							
Game Room	\$50.00	\$50.00							
Art Gallery	\$50.00	\$50.00							
Meeting Room	\$50.00	\$50.00							
Non-Resident - Weekends									
Entire Building	\$265.00	\$265.00							

Adopted	
	Previously Adopted
\$150.00	\$150.00
	\$150.00
	\$80.00
	\$80.00
	\$70.00
	\$55.00
	\$55.00
•	\$55.00
	\$55.00
\$33.00	\$55.00
\$195.00	\$195.00
	\$75.00
	\$60.00
	\$55.00
	\$55.00
	\$45.00
· · · ·	\$45.00
	\$45.00
	\$45.00
	\$45.00
Ş-13.00	Ç+5.00
\$275.00	\$275.00
	\$170.00
	\$120.00
	\$80.00
\$80.00	\$80.00
\$75.00	\$75.00
	\$55.00
	\$55.00
	\$55.00
	\$55.00
,	+
	\$150.00 \$110.00 \$80.00 \$50.00 \$55.00 \$55.00 \$55.00 \$55.00 \$195.00 \$60.00 \$55.00 \$45.00 \$45.00 \$45.00 \$45.00 \$45.00 \$45.00 \$45.00 \$45.00 \$45.00 \$45.00 \$55.00 \$55.00 \$55.00 \$55.00 \$55.00 \$55.00 \$55.00 \$55.00 \$55.00 \$55.00 \$55.00 \$55.00 \$55.00

CAPITAL BUDGET 2020-2021



ADOPTED

City of Pacifica

Adopted Capital Projects 2020-21 - Public Works

New Projects
Addtl. Reccomended for Existing Proj.
Existing Proj.

	CIP	Estimated Completion		Fund 1		Fund 1 - GF NCFA	Fund 1 -GF Child Care	Fund 16 -	Fund 19 -	Fund 23 -	Fund 27-Roy	Fund 34 -	Fund 35 -	Fund 38 -	Fund 71 -	Anticipated Grants/SB1/
Project	Appendix Page	Year	Source(s)	GF Cash I		Budget	Reserve	NPDES	Drainage	Frontierland Remediation	Davies	WWTP	Beach Parking	Disaster Acct		Meas. W
One Time																
Civic Center Evaluation & Remediation (Formerly PB&R/Planning																
Building Improvements)	1 - 5	2020	GF Cash Bal.	TBD*												
Urban Forest, Land, and Vegetation Management Plans	1 - 7	2021	GF Cash Bal.	<mark>\$ 150</mark> ,	,000											
FY 2020-21 Pavement Rehabilitation Project	9 - 4		SB 1													\$ 600,000
FY 2020-21 Slurry Seal Project	9 - 5	2021	Measure W													\$ 440,000
Fire Station Alerting System Replacement	22 - 11	2020	GF NCFA Budget			\$ 70,000										
Police Station Visitor Lot Lighting & Pathway Improvement	22 - 7	2020	GF Cash Bal.	<mark>\$ 50</mark> ,	,000											
Storm Drainage Master Plan Update	19 - 1	2022	Fund 19 - Stormwater						\$ 100,00	0						
Grand Avenue Pavement Traction Project	9 - 4	2021	GF Cash Bal.	<mark>\$ 50,</mark>	,000											
Oddstad Park Parking Rehabilitation & Drainage Improvements**	22 - 10	2021	GF Cash Bal.	\$ 100,	,000											
Beach Blvd. Seawall Breach Repair	38 - 2	2021	Disaster Acct.											\$ 150,000		
Public Works Department Office & Facility Assessment	1 - 7	2021	GF Cash Bal./ WW	\$ 50,	,000							\$ 50,000				
Work Order System	1 - 5	2020	DAF											\$ 125,000		
Fairmont/Fairmont West Site Improvements	1 - 6	2021	GF Child Care				\$ 200,000									
On-going Maintenance	N/A	2021	DAF											\$ 98,000		
Station 72 Deck - Fire Budget	22 - 8	2020	Fire			\$ 40,000										
City Hall Emergency Generator Transfer Switch	1 - 5	2020	GF Cash Bal.	\$ 35,	,000											
Serra Outfall Repair	19 - 5	2020	Insurance/Drainage													\$ 608,000
Frontierland Walkway & Drainage	23-1	2021	Front. Remediation							\$ 265,000						
Parks, Beaches and Trail Signage Improvements	27 - 3	2021	Roy Davies								\$ 30,000					
Fitness Court	27 - 4	2021	Roy Davies								\$ 160,000					
FY 2019-20 Slurry Seal Project	9 - 3	2020	Measure W													\$ 440,000
Palmetto Sidewalk Project	9 - 1	2020	Grant/SB1													\$ 411,000
Cabrillo School Pedestrian Crossing Improvement Project	16 - 2	2020	Grant/Stormwater Fund													\$ 298,000
Beach Boulevard Seawall Reconstruction Project	22 - 7	2024	Grant													\$ 1,500,000
Playground Equipment Improvement (formerly Parks & Recreation																
Projects)	27 - 1	2021	Roy Davies								\$ 330,000					
Skatepark Fence	27 - 2	2020	WWTP									\$ 30,000				
Edgemar Park Upgrade	27 - 3	2020	Roy Davies								\$ 60,000					
Pacifica State Beach Parking Lot Slurry Seal, North Lot	35 - 1	2021	Beach Parking										\$ 100,000	1		
Milagra Creek Outfall Repair	38 - 1	2020	Grant/DAF											\$ 255,000		\$ 468,000
Fuel Management System	N/A	2021	Fund 71	1							1				\$ 35,000	
City Buildings Roof Repairs (155 Milagra, Pier	1 - 4	2021	GF Cash Bal.	\$ 60,	,000											
Palmetto Ave. Street Amenities	22-9	2021	GF Cash Bal.		,000						1			1		
Total				\$ 520,	,000	\$ 110,000	\$ 200,000	\$-	\$ 100,00) \$ 265,000	\$ 580,000	\$ 80,000	\$ 100,000	\$ 628,000	\$ 35,000	\$ 4,765,000

On-going																										
Annual Pavement Striping & Marking Refresh Project	9 - 5	N/A	GF Cash Bal.	\$	75,000																					
Drainage Improvement Projects	19 - 4	N/A	GF Cash Bal.	\$	60,000																					
Sidewalk Repair Program	9 - 3	N/A	GF Cash Bal.	\$	25,000																					
San Pedro Creek Bridge Replacement (Re-vegetation)	12 - 3	2022	Measure A																						\$	100,000
Manor Drive O/P Improvements	14 - 2	2025	Pursue Grant																						\$	840,000
San Pedro Creek and Pacifica State Beach Total Maximum Daily	16 - 1,		Fund 16 Stormwater/																							
Load (TMDL), Monitoring Plan and Best Management Plan	34 - 15	N/A	Fund 34 WW							\$	3,000							\$	20,000)						
New Pacifica Library	30 - 1	TBD	Measure A																						\$	70,000
Long-Term Trash Load Reduction	16 - 1	N/A	Fund 16 Stormwater							\$	40,000															
310-330 Esplanade Infrastructure Preservation	38 - 1	2022	Disaster Acct./ Grant																			\$ 10),000		\$	300,000
400 Esplanade Infrastructure Preservation	38 - 2	2022	Disaster Acct./ Grant																			\$ 8	5,000		\$	257,000
Beach Boulevard Park/Plaza (Exist CIP)	1 - 3	2021	Roy Davies	\$	100,000											\$	50,00	0								
Total				\$	185,000	\$	-	\$	-	\$	43,000	\$	-	\$	-	\$	50,00	0\$	20,000	\$	-	\$ 186,	000	\$	- \$	1,567,000
Full Total				\$	705,000	Ş	110,000	Ş	200,000 \$		43,000 \$	Ş	100,000	Ş	265,000) Ş 630	,000 \$ 1	00,000	\$ 100,000) Ş 814,(JOO \$			35,)00 \$ 6 <i>,</i> :	332,000

* - Option, Cost, and Funding Source recommendations for future review ** - Placeholder for mid-year adjustment

City of Pacifica Adopted Capital Projects 2020-21 - Public Works - Wastewater Enterprise

New Projects	
Balboa Way Repair Project (Repair damage caused by EQ Basin Project)	***
Emergency Project: Anza Pump Station Repair (Reimburse By Insurance)	*
CCWRP Repair & Replacement Projects	500,000
Sewer Rate Study FY2022-2027	50,000
CCWRP Photovoltaics Improvement Project	50,000
CCWRP Process Optimization Project (Grinular Sludge Technology)	200,000
Ultra-Violet Disinfection System Upgrade	50,000
	\$ 850,000
Ongoing	
Linda Mar Pump Station Upgrade Project	500,000
Collections System Projects FY2020-2021	500,000
Rockaway Pump Station Upgrade	50,000
Collection System Rehabilitation and Replacement Project	700,000
Sewer System Master Plan Update Phase 2	50,000
Sharp Park Pump Station Facility Improvement Project	500,000
Lateral Grant Assistance	100,000
CCWRP Pump Replacement	50,000
CCWRP SCADA and PLC Upgrade	250,000
CCWRP Roof Improvements	200,000
CCWRP Blower Replacement	50,000
San Pedro Creek & Pacifica State Beach TMDL, BMP, Monitoring Plan	20,000
Calera Creek And Wetland Maintenance	80,000
Digesters - ATAD Modification Phase 3	200,000
	\$ 3,250,000
Total Public Works Wastewater Enterprise Capital Projects	\$ 4,100,000

*** Funding from SMCI Mediation

* Funding reimburse by insurance